

Standard

Ground Disturbance

Effective Date: 2023-02-21

Version #: 3.2

Version Date: 2025-02-07

Document Owner: Shane Cleet

Version #: 3.2 Version Date: 2025-02-07



This page intentionally left blank



Document Version Register

Version Number	Version Date	Approved By	Section Number and Title	Details of Version
1.0	2019-03-30	Sean Evans	Whole Document (New Standard)	This is the new H&S Standard that was developed as part of the LP MP Safety Manual Transition Project
1.1	2019-10-31	Sean Evans	See Change Log	
1.2	2019-12-31	Sean Evans	See Change Log	Removed reference to Book 3, documents 08-03-09 and/or 04-02-02
1.3	2020-06-01	Sean Evans	2.0	Alignment with Contractor Safety Specifications
2.0	2021-10-25	Shane Cleet	9.0, 6.4.4	Updated section 9.0 and added new section 6.4.4
2.1	2021-12-15	Shane Cleet	Change to Document Owner	Change to Document Owner
2.2	2022-03-09	Shane Cleet	Editorial Changes	Updated name of PI-95
3.0	2023-02-21	Shane Cleet	See Change Log	Multiple changes to address program gaps or clarify requirements
3.1	2024-09-27	Shane Cleet	See Change Log	Multiple changes to clarify requirements
3.2	2025-02-07	Shane Cleet	See Change Log	Multiple changes to address program gaps or clarify requirements

Version #: 3.2 Version Date: 2025-02-07



This page intentionally left blank

Version #: 3.2 Version Date: 2025-02-07



Table of Contents

1.0	PURPOSE	3
2.0	SCOPE	3
3.0	PREREQUISITES	3
4.0	DEFINITIONS & ACRONYMS	3
5.0	ROLES & RESPONSIBILITIES	
6.0	STANDARD-SPECIFIC REQUIREMENTS	
6.1		
6.2	GROUND DISTURBANCE PLANNING	9
_	.2.1 WORK AROUND OPERATING MAINLINE	
6	.2.2 GROUND DISTURBANCE PACKAGE REQUIREMENTS	10
6.3	LOCATE PHASE	11
6	.3.1. LOCATE REQUIREMENTS	11
6	.3.2 INITIAL LOCATE	12
6	.3.3 VERIFICATION LOCATE (REQUIRED FOR CONTRACTED GROUND DISTURBER)	13
6	.3.4 SURFACE MARKINGS	14
	POSITIVE IDENTIFICATION OF BELOW GRADE FACILITIES	
	.4.1 FACILITY IDENTIFICATION	
	.4.2 PROBING	17
	.4.3 VACUUM EXCAVATING REQUIREMENTS	17
	.4.4 PERMANENT DEVIATIONS	20
	.4.5 PROTECTION OF PIPE	
	MECHANICAL CLEARANCE	
	TEMPORARY CROSSING RAMPS	
6.7	PILE DRIVING AND AUGERING	22 22
6	.7.1 PILE DRIVING	
	.7.2 AUGERINGBORING OPERATIONS	
	.8.1 BORING OPERATIONS GENERAL REQUIREMENTS	
	GROUND DISTURBANCE PERMIT REQUIREMENTS	
	.9.1 PERMIT REQUIRED ACTIVITIES	
	.9.2 PERMIT NOT REQUIRED ACTIVITIES	
6.10		
6.11		
6.12		26
6.13	B EXCAVATION SAFETY	26
6	.13.1 SAFE ENTRY INTO AN EXCAVATION	
	.13.2 CLASSIFICATION OF SOIL AND ROCK	27
6	.13.3 SLOPING AND TEMPORARY PROTECTIVE STRUCTURES	
6	.13.4 SLOPING	28
6	.13.4 SLOPING	28
6.14	ivialerial storage	25
6.15		
6.16	EXCAVATION ACCESS/EGRESS	30
7.0	TRAINING	31

Version #: 3.2 Version Date: 2025-02-07



8.0	RELATED DOCUMENTS	
9.0	STANDARD REVIEW	32
10.0	REFERENCES (REGULATION)	32
11.0	APPENDIX	35
11.1		35
11.2		36
11.3	APPENDIX C-SLOPING REQUIREMENTS	37
11.4	APPENDIX D – GROUND DISTURBANCE PERMIT	39
11.5	APPENDIX E – WORKING EXCAVATION CHECKLIST	40
11.6	APPENDIX F – BUCKETS WITH TEETH APPROVAL FORM	41
CHANG	GE LOG	42

Version #: 3.2 Version Date: 2025-02-07



1.0 Purpose

This standard outlines the minimum requirements for planning and conducting company ground disturbance activities.

2.0 SCOPE

This standard applies to all LP First and Second parties conducting Ground Disturbance on behalf of Enbridge. This standard meets or exceeds Common Ground Alliance and Canadian Common Ground Alliance best practices pertaining to Ground Disturbance.

Contractors and Subcontractors shall comply with Enbridge health and safety requirements set out in this standard, as articulated within applicable Contractor safety specifications. If a Contractor or Subcontractor has a health and safety standard or policy materially different from Enbridge's, the Contractor/Subcontractor shall follow the most stringent requirement. Contractors and Subcontractors are still obligated to meet the requirements of all applicable laws related to this standard.

In the event a Contractor's or Subcontractor's standard exceeds the requirements of this standard, Enbridge may, in its sole discretion, choose to adopt the Contractor's or Subcontractor's standard for any given contract or work order.

3.0 PREREQUISITES

Hazard Assessment Standard

Powered Mobile Equipment Standard

Safe Work Permit & Work Authorization Standard

Tools & Equipment Standard

Vehicles Standard

4.0 DEFINITIONS & ACRONYMS

AER - Alberta Energy Regulator

Alignment – Route of the pipeline.

Adverse Ground Conditions – Ground conditions that make safe positive identification extremely difficult or where there is an unremovable permanent barrier in place. Examples include, but are not limited to, swamps, marshes, roads, railroad tracks. High water table, granite or solid rock, large boulders, unstable soil, and adjacent building foundations.

Augering – Can be done vertically or horizontally and does not typically have a casing.

Below Grade Facility (Facility) – Any pipes, cables, lines, etc. existing underground that could be damaged or adversely affected by Ground Disturbance activities and shall be identified before starting Ground Disturbance work.

Brownfield – Any construction site or activities inside or adjacent, within 3 m (10 ft.), to existing Enbridge facilities. If Hot Work is performed in a Hazardous or Restricted Area, it is considered

Version #: 3.2 Version Date: 2025-02-07



Brownfield, e.g. construction work inside a facility or beside an exposed operating pipeline that does not have an identified boundary.

Caisson Holes – Are created for a reinforced concrete pile or post that transfers the load to bedrock or acceptable soil.

Competent Worker – One who is capable of identifying existing and predictable hazards in the surroundings or identifying working conditions which are unsanitary, hazardous, or dangerous to employees, and who has authorization to take prompt corrective measures to eliminate them.

Enbridge Locations – All Enbridge sites, workplaces, worksites, facilities, terminals, stations and administrative and project offices.

Enbridge Representative – Employee or third party hire representing Enbridge for specific Contractor work or project.

Excavation – Any man-made cut, cavity, trench or depression in an earth surface, formed by earth removal.

Excavation Area – The perimeter and the area in which any type of Ground Disturbance is expected to occur

First Party – Enbridge employees that are completing work on behalf of Enbridge

Foreign Below Grade Facility - A Below Grade Facility that is not owned or operated by Enbridge

Greenfield – Areas within the confines of project boundaries that contain no above or below ground facilities.

Ground Disturbance (GD) – Any work, operation or activity that results in the penetration of the ground to any depth.

Ground Disturbance Permit (GDP) – A special permit issued in addition to a Safe Work Permit for most Ground Disturbance activities.

Ground Disturber (synonymous with "excavator") – The company or entity directing and Overseeing the Ground Disturbance work.

Horizontal Auger Boring (HAB) – A method of trenchless excavation that uses a rotating auger to extract soil while advancing along a more or less level line. The auger removes the spoil left behind as the operation progresses. Once the boring reaches its endpoint, the auger is removed, leaving only the casing. This method requires a launch pit for the equipment and a receiving pit. Auger boring is commonly referred to as the Jack and Bore method.

Horizontal Directional Boring (HDB) – A trenchless crossing technique that uses a horizontal drilling rig to steer, drill, and ream a bore under a crossing where the designed profile of the crossing meets the following requirements:

- A straight alignment in the horizontal plane.
- Does not employ a drilling fluid recirculating and cleaning system.
- The casing or facility size being installed is typically a similar size to the rods used by the drilling rig.

Version #: 3.2 Version Date: 2025-02-07



Horizontal Directional Drilling (HDD) – A slurry-based drilling process using a horizontal drilling rig completing four stages to prepare bore hole for pipe pull: pilot hole, reaming, swabbing, and pipe pullback. Third party HDDs require engineering drawings that are stamped by a professional engineer which are reviewed through the crossing application process.

- Pilot Hole: A pilot hole uses a borehole assembly (BHA) like a mud motor or jetting
 assembly with an asymmetrical leading edge to steer through a predetermined HDD
 design profile with entry and exit pit locations.
- Reamer: Once the pilot hole has been completed, the drill string comes out of the exit
 pit, and a reamer will replace the BHA to enlarge the previously drilled pilot hole.
- Swab: After the completion of the final ream, the swab pass will be completed to evaluate the condition of the hole free of any debris before installing the pipe.
- Pipe Pullback: When the borehole is ready for the pipe installation, the pipe pullback
 assembly consists of a prefabricated pull head welded onto the pulling section's leading
 end, a swivel, and a reaming tool will be ready on the exit side to pull pipe in the
 borehole.

Initial Locate – Also known as the Utility Locate, is the minimum locating requirement for all Ground Disturbance activities, completed by One Call Members to determine the location of Below Grade Facilities inside the area defined by the One-Call ticket. The Initial Locate satisfies local legislative requirements (Local Regulations).

JHA - Job Hazard Assessment

Locate Boundary – Area in which all Below Grade Facilities shall be surface located within the Excavation perimeter and extending 30m (100ft.) from that perimeter. Constraints may be made on this perimeter and the lessened area shall be marked by multiple white markers identifying all of the corners of the Locate Boundary area.

Locator – A Qualified worker who completes line locates.

Multi-Angle Inductive Sweep Search – Also known the Four Way Sweep, this method is used after all known lines have been located and is designed to locate unknown facilities by completing Inductive Sweeps at a minimum of four separate angles.

OQ - Operator Qualifications

OSHA – Occupational Safety & Health Administration

Overseeing – To watch over, observe and manage Enbridge requirements of the Contractor.

Positive Identification – To visually locate (daylight) the location, depth and size of Below Grade Facility by using either vacuum excavating or hand digging. This includes elevation or alignment changes that can alter the depth/direction of the pipe (i.e. 90 and 45 degree elbows, fittings, plugs, weld-o-lets, flanges, branch piping, known abandoned facilities, etc.).

PPE - Personal Protective Equipment

Version #: 3.2 Version Date: 2025-02-07



Qualified – A worker who, by possession of a recognized degree, certificate or professional standing or who by extensive knowledge, training and experience, has successfully demonstrated his ability to solve or resolve problems relating to the subject matter, the work, or the project.

ROW - Right of Way

Second Party – Contractors hired to complete work on behalf of Enbridge.

SWP - Safe Work Permit

Subcontractor – A person who is hired by a general Contractor (or prime Contractor, or main Contractor) to perform a specific task as part of the overall project and is normally paid for services provided to the project by the originating general Contractor.

Temporary Protective Structure – A structure or device designed to provide protection to: workers, adjacent structures, Excavations, tunnels and/or underground shafts from sliding or rolling materials, cave ins, and/or collapses; examples include, but are not limited to: trench boxes, shoring, bracing, piles, timbers and cages.

Third Party – External parties completing work on behalf of themselves or another entity besides Enbridge on assets not owned or operated by Enbridge.

TriView Marker – A triangular pipeline marker that is able to rebound from impacts without causing damage to the marker or to the equipment that caused the impact.

Vacuum Excavation – Use of pressurized water or air to loosen soil, then the use of a vacuum to extract the loosened soil. This includes all activities performed by a vacuum truck including but not limited to "hydro-vac," "air-vac", "shot gunning," "day lighting," "potholing," "water washing".

Verification Locate – An additional measure completed by a Contractor that is designed to verify all Below Grade Facilities are surface located and marked. Typically, completed in conjunction with Initial Locates using Multi-Angle Inductive Sweep Search or other advanced locate techniques, a verification locate produces a sweep map to illustrate all below grade facilities in the established Locate Boundary.

Working Excavation – An Excavation that will be entered by workers.



5.0 ROLES & RESPONSIBILITIES

The following roles shall be appointed before starting Ground Disturbance Activities. Within these structures, it is possible for an individual to take on more than one role.

Internal Ground Disturber (Operations)	Contracted Ground Disturber	Large Scale Projects (Contracted Major Projects)
Equipment Operator	Equipment Operator	Equipment Operator
Equipment Spotter	Equipment Spotter	Equipment Spotter
Ground Disturbance Supervisor (Competent Person)	Ground Disturbance Supervisor (Competent Person)	Ground Disturbance Supervisor (Competent Person)
Locator (Initial only)	Locator (Initial and Verification)	Locator (Initial and 2 Verification)
Enbridge Representative	Enbridge Representative)	Enbridge Representative
		Ground Disturbance Coordinator (Enbridge Representative) as required.

Note: A project team may choose to adopt the large-scale project model.

Enbridge Representatives shall:

- Ensure all parties involved in GD activities have met the training requirements,
- Issue SWP.
- Issue the Ground Disturbance Permit,
- Ensure compliance with the crossing written approval or other relevant approvals that are in place,
- Oversee Contractor work,
- Ensure the pipe inspection report is completed and documented prior to backfilling
- Ensure that Working Excavation Checklist has been completed if the Ground Disturbance activity/scope involves a Working Excavation,
- · Ensure that construction specifications are followed,
- Ensure the Locator has received all applicable documents to perform the required locates,
 and
- Be present for all mechanical Ground Disturbance activities within 5 m (16 ft.) from any Below Grade Facilities.
- Determine contents for the Ground Disturbance Package in collaboration with the Ground Disturbance Supervisor

Version #: 3.2 Version Date: 2025-02-07



Ground Disturber shall:

- Receive SWP (lead the hazard assessment portion of this process),
- Collect and compile documents for Ground Disturbance Package,
- Provide training records to Enbridge Representative (when applicable),
- Receive Ground Disturbance Permit,
- Oversee Subcontractors' Ground Disturbance Permit
- Conduct the Ground Disturbance activity,
- Assign the Qualified Ground Disturbance Supervisor, and
- Responsible for making the one call notification per local legislative requirements
- Make all efforts to contact the facility owner when an unknown facility is identified.

Ground Disturbance Coordinator (Enbridge Representative) shall:

- Ensure the Locator has received all applicable documents to perform the Verification Locates, and
- Coordinate the Ground Disturbance activities and acts as a liaison between Enbridge and Contractors.

Qualified Ground Disturbance Supervisor shall:

- Provide required information to the appropriate parties,
- Overseeing work in adherence to the SWP, GD permit and standard,
- Manage Ground Disturbance package,
- Facilitate Pre-Ground Disturbance Meeting, and
- Ensure discrepancies have been resolved.

Equipment Operator shall:

- Understand and sign off on requirements outlined in Ground Disturbance Permit,
- · Review and understand the Ground Disturbance Package,
- Ensure all hand signals are agreed upon, and
- Adhere to the mechanical clearance requirements.

Equipment Spotter shall:

- Use hand signals as directed by Equipment Operator,
- Stop Excavation activity if imminent danger exists, if Positive Identification of Below Grade Facility has been lost or if unknown facility is exposed,
- Know the locations of all Below Grade Facilities in the work area, and
- Assist the operator in maintaining required clearances and depth of cuts.

Version #: 3.2 Version Date: 2025-02-07



Locator shall:

- Search for utilities using Enbridge approved locate methods,
- Locate and surface mark underground facilities,
- Surface mark all potential utilities found in search process,
- Produce line locate diagram(s) that reflect the surface markings and identify areas unable to search or confirm
- Complete the Verification Locate as required
- Communicate contents of the diagram(s) and any areas of concern to the Enbridge Representative and Ground Disturber

6.0 STANDARD-SPECIFIC REQUIREMENTS

6.1 SAFE WORK PERMIT

A SWP shall be issued by the Enbridge Representative to the Ground Disturber in accordance with the Safe Work Permit & Work Authorization Standard.

6.2 GROUND DISTURBANCE PLANNING

For Ground Disturbance planning, the Ground Disturber shall follow these requirements:

- Request a One-Call per local legislation and obtain a locate ticket prior to any Ground Disturbance activities,
- Ensure that all One-Call members on the ticket have responded,
- Ensure the Ground Disturbance Package is completed for all Ground Disturbance activities
 as per the requirements outlined in Ground Disturbance Package requirements section,
- Obtain all required permits for all Enbridge Ground Disturbance activities (a Ground
 Disturbance Permit is only valid for the time stated on the permit to a maximum of 12 hours,
 as long as the One-Call locate remains valid),
- Provide training records to Enbridge Representative (when applicable),
- Ensure all parties involved in Ground Disturbance activities have met the training requirements,
- Determine and mark the Excavation Area using Enbridge specific flagging (see Appendix B), and
- Ensure that all locating requirements are complete and any discrepancies are remedied before mechanical Excavation activities begin.
- Ensure an Environmental Clearance has been issued by the Regional Environmental Advisor in accordance with OMM B8 01-02-18 prior to undertaking any Ground Disturbance activities.
- If Ground Disturbance activity is at or near a cathodic protection system or AC mitigation

Version #: 3.2 Version Date: 2025-02-07



system, contact Pipeline Integrity External Corrosion Prevention for any available record drawings and / or guidance on the location and configuration of buried facilities. Note: the location of cathodic protection rectifiers and AC mitigation junction boxes are shown in the EMap Pipeline Integrity PCS app.

6.2.1 Work around Operating Mainline

If digging above or adjacent to an Enbridge operating mainline the Project Engineer must complete a Second and Third Party Initiated Integrity Review Dig Template. Template must be submitted to Pipeline Integrity (PI) a minimum of one month prior to exposure. Project Engineer must wait for a documented response from PI which will include the review finding and recommendations associated with the proposed Excavation.

The Project Engineer must review the results from PI's finding and implement recommendation into the project execution plan. Communicate the risks identified by PI to the Ground Disturber and required mitigation (Safe Excavation Pressure (SEP) requirements and/or other integrity recommendations).

For work around operating mainline, reference OMM B10 01-02-03 Excavating and PI-95 Pipeline Integrity Review of Second and Third Party Initiated Requests.

6.2.2 GROUND DISTURBANCE PACKAGE REQUIREMENTS

Prior to Ground Disturbance activities, the Ground Disturber shall collect and compile Ground Disturbance Package documents, which may include documents from the Ground Disturbance Coordinator (if applicable). The Qualified Ground Disturbance Supervisor must complete the supporting documentation and maintain it as part of the Ground Disturbance Package. All documents shall be reviewed before Ground Disturbance activities commence. This package shall be readily available for review by the workers prior to and while Ground Disturbance activities are taking place.

The documents required for the Ground Disturbance Package should include but are not limited to the following:

- Construction Drawings
- Alignment Sheets
- Station Piping/ Instrument Drawings
- Site Photos
- Line Locate Diagrams
- Crossing Written Approvals

- Site Plot Plan
- As-builts/ Red Lines
- Route Sheets
- Exposure hole Log
- One-Call with All Clear responses
- Tool Run Reports

The Ground Disturbance Package shall be retained in accordance with the Enbridge Record Retention Policy and Schedule.

Version #: 3.2 Version Date: 2025-02-07



6.3 LOCATE PHASE

Enbridge requires that all buried facilities are properly located prior to Ground Disturbance activities to avoid damage.

6.3.1. LOCATE REQUIREMENTS

Locates can be performed by Qualified Enbridge employees or Qualified locating Contractors. Locates shall be completed in accordance with the Line Locate Procedure.

An Enbridge Representative must provide company drawings to workers performing locates. Upon receiving a locate request, Locator(s) must:

- · Communicate with Ground Disturber to confirm scope of work,
- Surface-mark all locatable known underground facilities within the Locate Boundary,
- Search for and surface mark discovered unknown underground facilities within the Locate Boundary.
- Compare surface markings to company drawings and communicate any discrepancies to Ground Disturber and a designated Enbridge Representative, and
- Communicate presence of any known non-locatable underground facilities to Ground Disturber.

If an unmarked foreign underground facility is discovered, the Ground Disturber shall make every reasonable effort to identify and notify the facility owner. If the owner cannot be identified, locate and surface mark the unknown foreign facility and document the steps taken to identify the owner and retain a copy in the Ground Disturbance Package.

6.3.1.1 Establishing Locate Boundary

The Ground Disturber shall determine the Locate Boundary and ensure the Locator marks the Locate Boundary with white flagging. This shall include the Excavation Area and extend 30 m (100 ft.) from the proposed Excavation perimeter with the following exceptions:

- When in snow conditions, use visible markings other than white flagging, and
- Where access permission is not granted outside of the right of way (ROW), the ROW shall be used as the Locate Boundary.

If there is additional temporary workspace(s) and/or non-public access roads an Initial Locate shall be completed within these areas.

Extra workspace or access may be used for such purposes as

- Heavy equipment traffic as part of the Excavation work, and/or
- Storage area for spoil, equipment, and/or materials.

Version #: 3.2 Version Date: 2025-02-07



6.3.1.2 Locate Constraints

If it is not possible to perform a locate due to physical limitations (railroads, access permissions not granted, permanent structures, highways, fence lines, berms, roadways, buffer zones, etc.), Below Grade Facilities shall be identified through other means, such as historical records, One-Call services, or visual searches. The Locator shall note the limitation(s) on the line locate diagrams (sweep map) and advise Enbridge Representative of the limitation(s).

6.3.2 INITIAL LOCATE

The Initial Locate, also referred to as the Utility Locate or One Call Locates, satisfies local legislative requirements. One Call locates are performed by One Call Members for areas not considered private property. One Call members will either locate their own facilities or provide a Qualified Locator to complete locates on their behalf.

6.3.2.1 Placing One-Call Locate Requests

Ground Disturber must place a One-Call locate request and provide sufficient time to locate before starting any below grade activity. One Call locate requests should be placed online instead of by phone. Where practical, supplemental documentation clarifying the scope of the work and the dig area should be attached to the One Call locate request. Emergency One Call locate requests may still be placed by phone.

The area to be located by the One-Call system shall match the Locate Boundary area. Placing a new locate request is required in the following situations:

- When surface markings become dislodged, removed or unrecognizable,
- If the One-Call ticket expires, follow local legislation to be renewed,
- If a new Contractor or Subcontractors is retained to conduct Ground Disturbance work in the area, as there shall be no transfer (piggybacking) of existing tickets, and/or
- If there is a change in the scope of work (i.e., change in the Excavation Area or duration of project.).

Note: Additional locates beyond the Locate Boundary may be required to verify Alignment or location of Below Grade Facilities.

6.3.2.2 Enbridge-Owned Below Grade Facilities

When Enbridge is responsible to conduct an Initial Locate/ One-Call (surface locate) on Enbridge-owned Below Grade Facilities, the Enbridge Representative shall make all reasonable attempts to collect and compare all available records, drawings and documentation, and conduct a visual check to confirm that all locates accurately reflect the location of all Below Grade Facilities within the Locate Boundary.

Enbridge reserves the right on Private Property (Enbridge Owned), and depending on project complexity, to clear an Initial Locates after the Contractor Verification Locate. Regardless on order of completion Ground Disturbance activities cannot begin without surface markings in place.



6.3.3 Verification Locate (Required for Contracted Ground Disturber)

The Enbridge Representative and Ground Disturber shall provide all appropriate records, drawings and documentation to the party performing the Verification Locate.

The Enbridge Representative and Ground Disturber will ensure the Verification Locate is performed by a Qualified Locator other than the Locator who performed the Initial Locate (surface locate) and will determine the appropriate type(s) of Verification Locate(s) required.

A Verification Locate is not required for Ground Disturbances:

- · that only employ hand digging,
- vacuum excavating,
- · probing,
- for non-mechanical environmental surveying activities.

Within the entire Locate Boundary, the verification Locator shall:

- Mark all located Below Grade Facilities in accordance with the Enbridge surface marking requirements.
- Produce a line locate diagram and provide to the Enbridge Representative and Ground
 Disturber within 2 working days of completion of the locate to be included in Ground
 Disturbance Package,
- Record unknown or undocumented facilities on the line locate diagram that were identified during the Initial Locate/Verification Locate, and
- Confirm accuracy of locates and highlight discrepancies between drawings and actual positions of underground facilities in the line locate diagram.

The Enbridge Representative and Ground Disturber shall investigate and resolve any reported discrepancies, which may require additional locates.

An Enbridge Representative may request one locate method, or a combination of multiple Verification Locate methods, depending on the characteristics of the Locate Boundary area.

In addition to four-way sweeps, other types of Verification Locates approved by Enbridge include:

- All Scan,
- Passive Scan.
- Direct Connect method, and
- Alternative Method Perimeter vacuum excavating (See section 6.4.3.1).

6.3.3.1 Major Projects Verification Locate

In addition to the Contractor Verification Locate, an Enbridge-initiated independent third-party Verification Locate shall surface locate all Below Grade Facilities within 30 m (100 ft.) of the proposed Excavation.

Version #: 3.2 Version Date: 2025-02-07



6.3.4 SURFACE MARKINGS

Enbridge requires that all Below Grade Facilities are marked to ensure that the Ground Disturber has a thorough understanding of the facilities below grade to perform safe Ground Disturbance activities.

The Ground Disturber and Locator shall ensure the following requirements:

General Surface Marking Requirements

- Surface markings are in accordance with the American Public Works Association (APWA) uniform (See Appendix B for color code requirements),
- Surface markings are highly visible to equipment operators,
- Markings clearly indicate change in direction where applicable,
- Temporary surface markings are removed upon completion of the work (as requested),
- Permanent markings removed shall be replaced by a Qualified worker,
- Inside a fenced station/terminal, surface markings are spaced no more than 3 m (10 ft.) apart, directly over the centerline of the Below Grade Facility,
- On the ROW for all facility crossings, the surface markings shall be placed directly over the
 centerline of the Below Grade Facility at maximum intervals of 10 m (33 ft.) unless another
 reasonable interval is appropriate to ensure there is a clear line of vision between markers
 used to identify a particular facility location,
 - in Texas only, the distance between any two marks indicating the same line shall not exceed 6 m (20 ft) and must clearly indicate the nominal outside diameter of an underground pipeline, in inches, at every other mark when the nominal outside diameter is greater than 6 inches
 - in Minnesota only, ensure surface markers clearly indicate the nominal outside diameter (width) of the underground facility if it is greater than 8 inches
- Surface markings remain in place for the duration of the work activities. If any surface
 markings are removed, become dislodged or become unrecognizable, immediately notify
 the Enbridge Representative, and
- When conducting maintenance activities, the adjacent parallel pipeline(s) shall be located and marked at approximately 10 m (33 ft.).

Additional Requirements for Major Projects Mainline Construction:

- For Major Projects Mainline Construction, the adjacent parallel pipeline(s) shall be marked at 50 m (164 ft.) (maximum) to ensure that construction crews can readily identify the location and/or any deviation of the existing parallel pipeline(s), and
- All existing Below Grade Facilities are surface marked a minimum of 400 m (¼ mile) in advance of any Major Projects Mainline construction work.

Version #: 3.2 Version Date: 2025-02-07



6.4 Positive Identification of Below Grade Facilities

The Positive Identification specifications in the following sections are the minimum requirements for exposing facilities at Enbridge locations. Additional Positive Identification may be required based on the hazard assessment.

6.4.1 FACILITY IDENTIFICATION

The Ground Disturber shall ensure that prior to initiating any permit-required Ground Disturbance activity, the location of Below Grade Facilities are positively identified by one or more of the following:

- Hand digging, and/or
- Vacuum excavating (air-vacing or hydro-vacing).

The Ground Disturber shall ensure that:

- Before Positive Identification begins, facility identification markings shall be reviewed to determine if additional Positive Identification is required,
- Positive Identification is to a sufficient width to visually identify (positively identify) the location, direction/Alignment, depth, size and type of all Below Grade Facilities,
- All known appurtenances are positively identified prior to Ground Disturbance activities,
- All known pipe weights and screw anchors are located and marked,
- Positive Identification is completed within the Excavation Area and extending 5 m (16 ft.) beyond the Excavation perimeter,
- All bends at a minimum are positively identified at the beginning, center, and end of the bend to ensure that the profile is accurately identified (See Appendix A). Some bends may require additional exposure holes,
- Smaller diameter non-metallic pipelines (4 inches or less) (for example PVC, polyethylene
 or other synthetic compounds) and all known cables (electrical, communication, etc.) are
 exposed by hand digging or vacuum excavating across the full width of the proposed trench
 or Excavation.
- A minimum of three exposure holes are used for Positive Identification of a facility, or a minimum of two exposure holes providing the following criteria is met:
 - The facility is owned and operated by Enbridge,
 - o The facility diameter of the target joint is 6-inch nominal or greater,
 - The proposed Excavation is not located within a Station/Terminal
 - Exposure holes from center to center are spaced no greater than 23 m (75 ft.) apart.

Version #: 3.2 Version Date: 2025-02-07



6.4.1.1 Adjacent Pipelines

The following general requirements shall be adhered to when working around adjacent pipelines:

- Locate and expose all adjacent facilities within 5 m (16 ft.) of Ground Disturbance and at any other locations requested by the facility Owner and/or Enbridge Representative,
 - o If the Owner does not allow line exposure, then document, and
- At equipment crossing locations, identify depth and ensure that adequate protective measures are in place prior to any equipment crossing locate and expose all adjacent pipelines within 5m (16 ft.) of Ground Disturbance.

For pipeline maintenance activities on the ROW, the following exception to the adjacent pipelines general requirements can be made:

- When allowed by applicable legislation (not in AER regulated areas), only the most adjacent pipeline outside the Excavation perimeter needs to be positively identified as long as all surface markings have been completed within the Locate Boundary,
- If all the criteria below is met, only two Positive Identification points will be required:
 - o The facility is owned and operated by Enbridge,
 - o The facility diameter of the target joint is 6-inch nominal or greater,
 - o The proposed Excavation is not located within a Station/Terminal, and
 - Positive Identification points from center to center are spaced no greater than 23m (75 ft.) apart.
- If a located-below-grade facility is within the 5m (16ft.) area beyond and does not intersect the Excavation, two exposure holes can be used to determine location unless they are cables (electrical, communication, etc.).

Major Projects Mainline Construction Requirements

For Major Projects Mainline construction, the following additional requirements for adjacent pipelines shall be adhered to:

- Where the separation between Ground Disturbance activities (e.g., stripping, grading, ditch line, etc.) and an existing adjacent pipeline is greater than 10m (32ft.), Enbridge's Construction Management Team shall determine spacing and frequency of exposure holes needed,
- Where the separation between Ground Disturbance activities (e.g., stripping, grading, ditch line, etc.) and an existing adjacent pipeline is greater than 5 m (16 ft.) but less than 10 m (33 ft.), exposure holes shall be no further than 1000m (3280 ft.) apart to ensure that line locating equipment remains consistent with actual Blow Grade Facility locations,
- Where the separation between Ground Disturbance activities (e.g., stripping, grading, ditch line, etc.) and an existing adjacent pipeline is between 3 to 5 m (10 to 16 ft.), exposure holes will generally be no further apart than 400 m (1310 ft.) maximum, and

Version #: 3.2 Version Date: 2025-02-07



• When stripping, grading, or continuous Excavation is required within 3 m (10 ft.) of an existing pipeline, exposure holes shall be no further apart than 100 m (328 ft.).

For Ground Disturbance near wet areas, sloughs, etc., locate and expose all adjacent facilities within 5 m (16 ft.) on each side.

For Ground Disturbance near a road, highway, railroad or other crossings, locate and expose all adjacent facilities on each side within 5 m (16 ft.) of at no more than 15 m (50 ft.) intervals for a minimum distance of 75 m (245 ft.) from easement edge.

If the proposed ditch line is greater than 5 m (16 ft.) from the nearest adjacent line, locate and expose all adjacent facilities within 5m (16 ft.) of Ground Disturbance on each side of road, highway, railroad or other crossings at easement edge to confirm depth and location. The minimum required interval of exposures shall be determined as indicated above for adjacent facilities.

6.4.2 PROBING

Probing for Positive Identification is not permitted unless approved by regional management (director or designate) based on ground conditions. Approval to probe shall be documented on the hazard assessment and work authorization when applicable.

When the use of probes is approved, probes shall have rounded or blunt tips to prevent damage to Below Grade Facilities.

Probing is acceptable without regional management approval in the following situations for non-electrical facilities:

- For maintaining mechanical clearance (provided Positive Identification has been performed and is maintained),
- · For determining depth of cover,
- For preliminary probe reports for crossings, and
- For other situations that do not involve Positive Identification.

6.4.3 VACUUM EXCAVATING REQUIREMENTS

Vacuum excavating activities contain inherent risks, and the appropriate controls must be followed to avoid damage to facilities and ensure the safety of personnel. See *Tools* & *Equipment Standard* for PPE requirements.

For all vacuum excavating activities these requirements shall be followed:

- Use a neoprene or equivalent lip on the vacuum end to eliminate the possibility of damage to the facility,
- Establish a 5 m (16 ft.) safe zone to prevent non-essential personnel from entering the vacuum excavating operation to reduce risk to nearby workers, and
- Remove any loose rock embedded in the sides of the Excavation that could fall on the facility when the Vacuum Excavation activity is complete.

Version #: 3.2 Version Date: 2025-02-07



For Hydro vacuum excavating (hydro-vac) activities these requirements shall be followed in addition to the above:

- Ensure working water pressure does not exceed 17,250 kPa (2500 psi),
- Reduced pressure to less than 10,350 kPa (1500 psi) and limit water temperature to 38° C (100° F) when excavating within 0.3 m (1 ft.) of known or suspected underground facilities, and
- Ensure the underground facility is not continually contacted by direct spray once it has been sighted/exposed.

6.4.3.1 Perimeter Vacuum Excavation

When the Excavation Area is congested with Below Grade Facilities or where below grade facilities are extremely deep, a perimeter Vacuum Excavation (slot trenching) may be completed. It shall be dug at a minimum of 1 m (3 ft.) outside the Excavation perimeter to a depth of 60cm (2 ft.) deeper than the planned Excavation.

When the perimeter Vacuum Excavation method is used, follow these requirements:

- If a Below Grade Facility passes through the perimeter Vacuum Excavation, an exposure hole within Excavation Area shall be performed to ensure depth, Alignment, and size, and
- If Below Grade Facility(ies) enter the Excavation Area and no exit is identified, then the entire line(s) shall be identified through the Excavation Area for termination point.

6.4.3.2 Marking Exposure Holes

Once exposure holes are created for Positive Identification, the Ground Disturber shall protect open holes by ensuring:

- Exposure hole(s) remains open and visible to all traffic,
- When using T Posts to support fencings, spades on the bottom of the posts will be driven in until covered with soil or removed,
- Exposure holes are fenced at the same time the hazard is created to guard against persons, livestock, or wildlife from falling into the open Excavation, and
- Exposure holes cannot be left unattended unless fenced, covered or backfilled.

OR

Where practical and as determined by Facility Owner, such exposure holes may then be backfilled with the markers in place and fencing removed when following conditions have been met:

- All underground facilities have pothole markers in the backfilled exposure holes,
- Markers are clearly visible to construction traffic,
- Markers are alongside and on the working side of the adjacent facilities,
- Markers note the facility owner, depth, size, and type of facility,

Version #: 3.2 Version Date: 2025-02-07



- Approved clean, dry material is used for fill to eliminate subsidence from frozen or noncompact material,
- Must be tracked on Contractor exposure hole log (including facility owner, facility type, location, and depth), and
- For existing Enbridge Pipelines, Potholing for Positive Confirmation Coating report shall be completed by a Qualified person prior to backfill.
- When hollow pothole markers are used additionally as siteholes where workers are able to verify depth, TriView pothole markers must be used. Triview markers may be installed within direct proximity to the top of the pipe. PVC, lumber and other rigid products may not be used for this purpose as these may lead to coating damage to the pipeline.
- If pothole markers are temporary and do not need to also function as a siteholes, lumber or fiberglass poles with flags may be used with the following requirements:
 - When used, lumber or fiberglass poles with flags shall be installed with at least 30 cm (1ft) of separation between the top of the pipe and the bottom pothole marker.
 - Must be removed when the work is complete.

6.4.3.3 Safety Considerations around Open Holes

Barricades shall be erected to prevent workers from entering an area with any holes - open or covered.

All workers working within the barricade and exposed to open holes with depths greater than 2 m (6 ft.) and a diameter wide enough for a worker to fall into shall be Qualified and equipped with fall arrest system.

Only a Competent Worker shall remove, or place hole covers for holes greater than 2 m (6 ft.) in depth.

Prior to working within a barricaded area with exposure to Caisson Holes, a competent person shall inspect each hole for accumulated water and other hazardous conditions and ensuring:

- Caisson Holes are free from accumulated water at all times if work is taking place within the barricaded area,
- Specifically, designed fall restraint systems are implemented when Caisson Holes are drilled to depths greater than 2 m (6 ft.), and
- Hole coverings shall:
 - Be placed when hole is complete and not in use,
 - Be capable of supporting at least twice the weight of employees, materials, or equipment that is supported or held by the cover at any time,
 - Be secured to prevent accidental displacement by wind, equipment or employees,
 - o Be distinguishable and not to be confused with other area materials and

Version #: 3.2 Version Date: 2025-02-07



labeled as "Hole," and

 Be of size that adequately covers the hole and extends a safe distance for inspection of the hole and removal of the cover.

6.4.3.4 Buffer Zones

Enbridge requires that safe clearances are established and clearly understood by workers for the prevention of encroachment (a gradual advance beyond acceptable limits).

Where possible, based on the hazard assessment, use staking and appropriate flagging to
establish a minimum 3 m (10 ft.) safety buffer zone alongside any existing adjacent parallel
pipeline.

At all roadway, highway, and railway crossings, establish a minimum 3 m (10 ft.) safety buffer along the working side of any existing parallel pipeline(s). Do this by installing an appropriate amount of barricade parallel to the adjacent pipeline in order to prevent parking or moving equipment on top of the existing pipelines. Only equipment listed within the crossing written approval or approved by Lands & ROW Department are allowed to cross existing lines.

6.4.3.5 Temporary Deviations

In the event that the scope of work or site conditions make Positively Identifying Buried Facilities impossible, approval for proceeding without Positive Identification may been obtained through a consensus of documentation/engineering review by Operations Engineering, Region Management, LP Damage Prevention, and other applicable stakeholders. This approval shall be clearly documented on the approved OHSMS Deviation Form and communicated to all impacted workers.

6.4.4 PERMANENT DEVIATIONS

When temporary deviations regarding Positive Identification are proven to be effective at protecting below grade facilities with long term results, permanent deviations regarding Positive Identification may be accepted if all of the following are met:

- Minimum completion of one year as an authorized temporary deviation.
- Proven documented results of protecting below grade facilities with zero damages specifically related to the altered requirements within the deviation while using the temporary deviation
- Reviewed and approved by LP Damage Prevention. After initial approval, any revisions must also be approved by LP Damage Prevention.
- Reviewed and approved at VP level from the Business Unit proposing the permanent deviation
- Permanent deviation must be stored on the GDL and must be managed in accordance with the Document Control Management Process
- When the permanent deviation is utilized, it must be documented on the GD permit and properly communicated to all impacted personnel on site

Version #: 3.2 Version Date: 2025-02-07



- All personnel involved in work must complete training for the deviation prior to it being used.
 Either the Enbridge Representative or the Ground Disturbance Supervisor shall verify training requirements have been met.
- Site conditions must meet all requirements listed in the deviation

Note: LP Damage Prevention is accountable for maintaining a current list of permanent deviations on the LP Damage Prevention SharePoint site.

6.4.5 PROTECTION OF PIPE

During Ground Disturbance activities (including installation and removal of trench boxes, piling or anything that has the potential to cause damage) protection of the above and below ground assets must be carefully considered. The method of mitigation used must be reviewed and documented prior to execution with a Company Representative.

6.5 MECHANICAL CLEARANCE

When working around Below Grade Facilities, the following requirements have been established to ensure the Ground Disturber maintains safe clearances:

- No mechanical Excavation shall occur within 60 cm (2 ft.) of a foreign Below Grade Facility
 and its appurtenances, including protruding material that extends outside the bucket (e.g.
 frozen material, rocks, concrete, etc.),
- No mechanical Excavation shall occur within 60 cm (2 ft.) of an Enbridge Below Grade Facility unless all of the following conditions are met:
 - Below Grade Facility is exposed on the top and sides at locations sufficient to confirm Alignment,
 - o Regional manager or designate approval of the reduced clearance is acquired,
 - o An Enbridge Representative directly observes the excavating activities,
 - A Qualified Operator and Spotter are used for the activity,
 - Mechanical clearance does not encroach within 30cm (1 ft.) of an Enbridge Below Grade Facility. (The final 30 cm (1 ft.) of soil around a facility shall be removed by hand digging, vacuum excavating or other non-mechanical means.), and
 - Mechanical clearance is adjusted if the crossing written approval or applicable legislation is more stringent,
- Manually operated jack hammers or hoes equipped with jack hammers are prohibited from working directly over a Below Grade Facility.



6.6 TEMPORARY CROSSING RAMPS

All existing facilities shall be crossed in accordance with the terms of the facility crossing written approval (or as directed by the facility Owner) and any letters of agreement.

All company facilities shall be protected by temporary crossing ramps when the following conditions are encountered:

- Total circumferential stress exceeds 90% when calculated using the *Vehicle Screening Tool* (Book 3, Document 04-02-02) (contact the regional engineer for this calculation),
- Ruts are likely to develop at the crossing,
- Vehicle(s) crossing (e.g., logging trucks),
- Pipeline to be crossed has been installed less than one year prior to crossing, and/or
- Crossing lies in a wetland area (e.g., marsh, swamp, peat bog, etc.).

The Ground Disturbance Coordinator or Project Team shall:

 Contact the Lands & ROW Department to identify Enbridge's requirements before constructing any temporary crossing ramp.

The Ground Disturber shall:

- Maintain crossing ramps so that rutting or degradation of the ramps does not reduce the required minimum depth of cover, and
- Remove all ramps prior to demobilization unless otherwise approved in writing by Enbridge.

6.7 PILE DRIVING AND AUGERING

In addition to the requirements set out in this standard, the following requirements shall be met when performing these activities.

6.7.1 PILE DRIVING

Prior to commencing pile driving activities, the project manager, construction manager, or regional supervisor in consultation with the Ground Disturber will determine areas whether pilot holes will be required based on area conditions (i.e., for congested Below Grade Facilities or high-risk areas with a potential for damage to Below Grade Facilities).

For any areas deemed a high-risk potential for damage to Below Grade Facilities, vacuum excavate a pilot hole to a minimum depth of 3 m (10 ft.) and to a diameter equal to that of the pile.

6.7.2 AUGERING

Augering activities should be carefully planned to ensure no potential damage to above or Below Grade Facilities occurs and to mitigate personnel exposure to hazards associated with these activities.

Only Equipment Operators designated by the Ground Disturber as being acceptable for this type

Version #: 3.2 Version Date: 2025-02-07



of work shall be allowed to auger within 5 m (16 ft.) of Below Grade Facilities.

For any areas deemed a high-risk potential for damage to Below Grade Facilities, vacuum excavate a pilot hole to a minimum depth of 2' deeper than the deepest facility within 16' and to a diameter equal to that of the auger (Caisson).

Employees must remain a safe distance (minimum of 3 m (10 ft.)) from the auger at all times.

6.8 BORING OPERATIONS

For Boring Operations, all Ground Disturbance requirements and practices set out in this standard and any associated procedures shall be met when performing these activities.

6.8.1 Boring Operations General Requirements

Maintain the following minimum separations for all facility crossings (unless otherwise specified in the crossing written approvals):

- underground facilities (open cut crossings) 60 cm (2 ft.)
- underground facilities (bored/tunneled crossings) 1 m (3 ft.)
- underground facilities (HDD crossings) 3 m (10 ft.)

Prior to commencing operations these requirements shall be adhered to:

- A boring plan and design created in accordance with construction specifications is available.
- All required warning signs are posted,
- Daily/shift equipment inspections are conducted on equipment and components as per manufacturer recommendations and with maintained written records, and
- Boring equipment is secured/anchored to prevent movement.

During Operations the following requirements shall be adhered to:

- Continuously confirm the depth and Alignment during the advancement of Boring Operations including the reamed path or pilot hole,
- Guard the mechanical and rotating equipment,
- Identify and maintain exclusion zones to protect equipment, personnel, and assets from entering,
- Complete Inspections for tooling and steering equipment prior to use and each time the tool is reintroduced into the bore path (when applicable for the boring type),
- Use specialized mechanical equipment (e.g., hydraulic style tongs) to break the drill strings (when applicable for the boring type). Use of manual tongs and/or excavator buckets is prohibited, and
- Ensure all cables used to lift drill stems are inspected, in good condition, rated for the required load and free of knots (when applicable for the boring type).



6.9 GROUND DISTURBANCE PERMIT REQUIREMENTS

6.9.1 PERMIT REQUIRED ACTIVITIES

Ground Disturbance activities that require a Ground Disturbance Permit include:

- Any Ground Disturbance activity within a fenced facility (with the exception of the activities not requiring a Ground Disturbance permit)
- mechanical activities
- vacuum excavating
- ROW disturbance greater than 30 cm (12 in.) and/or if the depth of cover is not known.

6.9.2 PERMIT NOT REQUIRED ACTIVITIES

Ground Disturbance activities that would not require a Ground Disturbance Permit include:

- Probing,
- Hand digging using a shovel,
- Survey staking and line locate surface marking,
- Environmental survey/sample activities, and/or
- Disturbing the ROW less than 30 cm (12 in.) in depth via non-mechanical means provided the locations and depths of cover for all facilities are known.

The Ground Disturbance Permit shall be used in conjunction with a safe work permit and hazard assessment.

The Ground Disturbance Permit shall:

- Be completed by an Enbridge Representative,
- Be reviewed and received by the Ground Disturber and all parties involved in Ground Disturbance activities,
- Be issued for specific Ground Disturber work area in which Ground Disturbance will take
 place for that work shift (e.g., mile post to mile post, specific Excavation site, controlled
 area, etc.), and
- Be valid for no more than 12-hours.

A new permit is needed when there is a significant change to the scope of work. All permits are suspended during emergencies and must be re-validated prior to returning to work.

Permit Receiver (Ground Disturber) shall:

- Submit hazard assessment and Ground Disturbance Package, specific to the work, to the permit issuer,
- Review the permit, hazard assessment and Ground Disturbance Package with the workers directly involved in Ground Disturbance activities,

Version #: 3.2 Version Date: 2025-02-07



- Adhere to the permit requirements,
- Request a new Ground Disturbance Permit when work scope changes, and
- Return and sign off the permit upon expiry or completion of the work.

Permit Issuer (Enbridge Representative) shall:

- Review the written hazard assessment and Ground Disturbance Package submitted by the permit receiver,
- · Complete and issue the permit,
- Monitor the Ground Disturbance activities for compliance with the permit,
- Suspend the work permit if he/she believes an unsafe condition exists, and
- Accept the returned permit from the permit receiver and file in accordance with Enbridge's records retention requirements.

6.10 Pre-Ground Disturbance Meeting

Before Ground Disturbance activities begin for the shift, the Ground Disturber shall conduct a Preground Disturbance Meeting at the work location and review site conditions with the Equipment Operator(s), Spotter(s) and workers involved in the Ground Disturbance activities or adjacent work area(s).

The meeting shall review:

- Location, direction/alignment, depth, size and type of all Below Grade Facilities,
- Roles and responsibilities,
- Contents of the Ground Disturbance Package to ensure it is up to date and accurate, and
- Markings and potholes in the field.

6.11 EQUIPMENT ATTACHMENTS WITH TEETH

On all Enbridge worksites, use only buckets without teeth or buckets with teeth protected by a flat bar.

Buckets with teeth and dozers with ripper teeth can only be used upon completion of *Approval for Equipment with Teeth Form* with documented approval by the project director (Greenfield sites) or regional management if the following conditions are met:

- Use of buckets with teeth shall be limited to the removal of rock, concrete, asphalt, or frozen soil, no closer than 60 cm (2 ft.) from any Below Grade Facility,
- The Enbridge Representative shall be on-site at all times during all activities where teeth are required,
- Safe work procedure or job hazard assessment is provided by the Ground Disturber,
- Enbridge Representative shall ensure that all *Ground Disturbance Standard* requirements and the approved conditions are met, and

Version #: 3.2 Version Date: 2025-02-07



- Documentation of the approval to use buckets with teeth or dozers with ripper teeth must accompany the Safe Work Permit, and
- All Approval for Equipment with Teeth Form submissions shall be accompanied by a line locate diagram and mapping of the location where equipment with teeth will be used.

6.12 BACKFILLING

Backfilling is considered Ground Disturbance and the Ground Disturber shall adhere to the Ground Disturbance requirements. In addition to the Ground Disturbance requirements, the following shall be adhered to while backfilling operations take place:

The Ground Disturber shall ensure:

- All Backfilling is completed in accordance with OMM B10 01-02-07 Backfilling.
- All below-grade facilities are clearly identified, and clearances are maintained during backfilling,
- The facility owner(s) has been notified as stated in the crossing written approval prior to backfilling of any existing Below Grade Facility,
- Appropriate measures are in place to ensure that facilities are not damaged during backfilling operations,
- All engineering precautions shall be followed including but not limited to the following:
 - Mechanical equipment adheres to the requirement outlined in mechanical clearance section, and
 - Small piping (less than 50.8 mm [2 in.] diameter), electrical conduit, and/or cable being buried has mechanical protection and plastic warning tape/ribbon installed in accordance with the appropriate backfill procedure,
- Enbridge Representative or facility owner is onsite for all backfilling activities unless otherwise specified in the crossing written approval,
- Backfill material fills the void beneath the pipe,
- Drawings are updated and redlines capture any changes, and
- Completion and documentation of pipe inspection.

6.13 EXCAVATION SAFETY

6.13.1 SAFE ENTRY INTO AN EXCAVATION

Before any personnel enter a Working Excavation, a *Working Excavation Checklist* that meets or exceeds the attached (see Appendix E) and shall be completed:

- By a competent person, and
- Each day or at the beginning of each shift and as conditions change.

Completed Excavation checklists shall be retained in accordance with the Enbridge Records

Version #: 3.2 Version Date: 2025-02-07



Retention Policy and Schedule.

When Working Excavations meet the criteria for confined space, the Working Excavation shall be treated as a confined space (See *Confined Space Standard*).

6.13.2 CLASSIFICATION OF SOIL AND ROCK

For Working Excavations, a Competent Worker shall classify each soil and rock deposit and document the results. Soil types will be classified as per the OSHA soil type definitions:

- Stable rock means natural solid mineral matter that can be excavated with vertical sides and remain intact while exposed.
- Type A: Hard and Compact e.g., clay and cemented soils (equivalent to Type 1/Type 2 in Ontario and Saskatchewan).
- Type B: Likely to crack or crumble, e.g., angular gravel, silt loam, crushed rock (equivalent to Type 3 in Ontario and Saskatchewan).
- Type C: Soft, sandy or loose soil, e.g., gravel, sand, submerged soil (equivalent to Type 4 in Ontario and Saskatchewan).

Soil cannot be classified as Type A/Type 1/Type 2if it is fissured, previously disturbed, has water seeping through it, or has been subjected to vibration.

The determination of the soil classification will depend on site-specific soil characteristics and applicable legislation for that area.

A Competent Worker shall classify soil types using the following methods:

- A visual test to determine the following:
 - Qualitative information regarding the Excavation site in general,
 - Soil properties next to the Excavation,
 - Soil properties forming the sides of the Excavation, and
 - Soil properties taken as samples from excavated material.
- Manual tests to determine quantitative as well as qualitative properties of soil and to provide more information for classifying soil properly.

Manual tests include the following:

- Plasticity test,
- Dry strength,
- Thumb penetration, and
- Other strength tests (e.g., pocket penetrometer or shear vane).

For classification and testing, treat frozen soil conditions the same as unfrozen soil conditions.



6.13.3 SLOPING AND TEMPORARY PROTECTIVE STRUCTURES

Sloping and/or Temporary Protective Structures are required on Excavations deeper than 1.2 m (4 ft.) and shall adhere to sloping and Temporary Protective Structure regulatory requirements.

6.13.4 SLOPING

The walls of the Excavation shall be sloped when the Excavation is greater than 1.2 m (4 ft.) deep and shoring or a trench box is not used.

Have a Competent Worker classify the soil using manual and visual tests. If the maximum slope angle of applicable legislative requirements cannot be achieved, then shoring or a trench box is required. Benching is not permitted in Type C/ Type 4 soil.

Ensure a maximum slope per soil type as follows (additional guidance drawings in Appendix C):

	AB/ BC/ QC	SK/ ON	MB	USA
Type A (cohesive soils, e.g., clay, silty clay, sandy clay, clay loam)	45°(1:1)			45°(1:1)
Type B (Granular cohesion-less soils including: angular gravel (similar to crushed rock), silt, silt loam, sandy loam and, in some cases, silty clay loam and sandy clay loam.)	45°(1:1)			45°(1:1)
Type C (Granular soils including gravel, sand, and loamy sand)	34°(1½:1)			34°(1½:1)
Type 1 (Hard and Compact)		45°(1:1)	45°(1:1)	
Type 2 (Hard and Compact)		45°(1:1)	45°(1:1)	
Type 3 (Likely to crack or crumble)		45°(1:1)	45°(1:1)	
Type 4 (Soft, sandy, or loose soil)		19°(1:3)	34°(1½:1)	

Note: Benching is not permitted in Manitoba

6.13.5 TEMPORARY PROTECTIVE STRUCTURES

Engineered Temporary Protective Structures are used as a means of protecting workers' safety and adjacent foundations. A professional engineer shall design any support system used in an Excavation as required by applicable legislation.

Engineered Temporary Protective Structure installation requires a detailed procedure and hazard assessment. Contractors must submit the procedure and hazard assessment to Enbridge a minimum of 48 hours before work commences.

6.13.5.1 Adjacent Structure or Foundation Protection

A professional engineer shall be consulted to review the stability of any structure or foundation that may be affected by an Excavation or trench. If required, a Temporary Protective Structure shall be

Version #: 3.2 Version Date: 2025-02-07



designed, constructed, and installed to support the structure or foundation in accordance with the specifications of a professional engineer.

6.13.5.2 Shoring and Trench Boxes

Shoring and trench boxes shall extend a minimum of 40 cm (18 in.) above the surface of the ground or vertical trench walls.

All shoring and trench boxes shall be installed and removed as per manufacturers' specifications and in accordance with applicable legislation.

Before a trench box is installed, a copy of the engineering certificate or a stamped engineering drawing, including assemble and disassemble instructions, shall be available at the worksite and shall be identifiable to that trench box. Trench boxes stacked in deep Excavations shall be adequately secured to one another in accordance with the engineered design.

Only professionally engineered hoisting points and hoisting connectors or manufacturer approved lifting methods shall be used to lift trench boxes.

Workers working in trench boxes shall:

- Remain inside the box as long as they are in the Working Excavation, and
- Exit the Excavation if the trench box is to be moved.

The space between the trench box and the Excavation wall shall be backfilled to allow safe access to the top of the trench box and to limit soil movement in the event of a cave-in.

6.14 MATERIAL STORAGE

All materials (including spoil piles), tools, vehicles, and equipment shall:

- Be stored at least 1 m (3 ft.) from the edge of a Working Excavation,
- Not have a spoil pile slope greater than 45° from the horizontal when next to a Working Excavation, and
- Not be stored above any pipelines and facilities without owner approval.

When parallel Excavations occur within 3 m (10 ft.) of an adjacent Enbridge operating pipeline, storage of excess surplus spoil materials above the operating adjacent pipeline(s) shall be allowed based on the completion of hoop stress calculations completed by a registered engineer and approved by LP Operations.

Pressurized cylinders used for heating, cutting, and welding, shall remain outside of the Excavation.

6.15 FENCES AND BARRICADES - EXCAVATION

Unattended Excavations, trenches, potholes, and boreholes shall be barricaded or fenced off as appropriate, depending on conditions.

Suitable warning devices shall be provided to ensure advance warning of Excavations, trenches, or boreholes that may present a hazard to traffic.

Working Excavations shall:

Version #: 3.2 Version Date: 2025-02-07



- Use warning signs attached to barricades or ropes, or other appropriate methods to prevent workers from entering the portion of the Excavation where the vertical wall is greater than 1.2 m (4 ft.),
- Erect barricades or fences a minimum of 1 m (3 ft.) from the Excavation edge, and
- Have barricades and fences a minimum of 1.1 m (42 in.) tall adequately supported.
- When using T Posts to support fencings, spades on the bottom of the posts will be driven in until covered with soil or removed,

Unattended Excavations shall:

- Be guarded from unintentional entry by using highly visible material (e.g. fencing, flagging, placing berms, stringing pipe along the ROW, and/or topsoil piles for long Excavations), and
- Have adequate fencing where livestock are present.

6.16 EXCAVATION ACCESS/EGRESS

Ensure sufficient space is provided in Working Excavations to perform all required tasks including adequate clearance under and between facilities and walls.

Working Excavations shall have:

- Two access/egress points on each side of the pipe when required,
- A safe point of access/egress no more than 8 m (25 ft.) from any worker,
 - For the province of Manitoba, a safe point of access/egress no more than 3 m (10 ft.) from any worker,
- Soil ramp access and egress built with a maximum slope of 1(vertical):3 (horizontal) for safe access/ egress (if used), and
- Access/egress ladders placed inside the trench box.

Stairs may be constructed with slopes at an angle between 30 and 50 degrees to the horizontal plane.



7.0 TRAINING

Personnel working in the field must be knowledgeable in this Standard and may be assigned applicable training as driven by the LP Technical Training Program and/or LP Health and Safety Training Matrix utilizing the Safety Training Selection Tool. Ground Disturbance Training will be available and required by all individuals involved in Ground Disturbance activities.

Enbridge employees' and provisioned contractors' training requirements are mapped according to the Learning Program associated with their assigned competencies. Employees and provisioned contractors should reference the LP Technical Training Program and the LP Technical Training Course Catalogue for further information and training re-certification requirements which can be found within Field Operations and Maintenance on the LP Governance Documents Library. The primary courses for Ground Disturbance are SR: Ground Disturbance Awareness which is a required training for all employees / provisioned contractors involved in Ground Disturbance and LP TS: Supervisory Level Ground Disturbance which is required for all employees / provisioned contractors overseeing Ground Disturbance Activities.

Contractors performing work on behalf of Enbridge in Canada will follow Ground Disturbance Level II or any course aligned with the Utility Safety Partner's Ground Disturbance Standard 201.

Contractors performing work on behalf of Enbridge in the US will follow OQ requirements. All personnel must be qualified in the task they are performing. OQ requirements are further outlined in the Liquid Pipelines Operator Qualification Plan.

Depending on their role in the Ground Disturbance process, personnel may be required to take additional training including, but not limited to, Safety Orientation Training, Transmission Advanced Line Locating, OSHA 10, OSHA 30, API 1169, or other training specified by Enbridge or which is communicated by the Enbridge Representative accountable for work being performed.

8.0 RELATED DOCUMENTS

Operating & Maintenance Manual – Book 10	Document Number
Backfilling	01-02-07
Class Location Assessment Area - CAN	03-02-05
Ground Disturbance	01-02-01
One Call and Line Locates	01-02-02
Unauthorized Activity	03-02-08
Depth of Cover Monitoring	03-02-06
Excavating	01-02-03
Facility Signs & Markers	03-02-04

Version #: 3.2 Version Date: 2025-02-07



Pipe Support	01-02-06
Right-Of-Way Monitoring	03-02-01
Right-of-Way Signs & Markers	03-02-03
Vacuum Excavating	01-02-04

Other Documents

Line Locate Procedure

PI-95 Pipeline Integrity Review of Second and Third Party Initiated Request

9.0 STANDARD REVIEW

A subject matter expert (SME) will perform a technical review of this standard every two years to determine the accuracy of the content/information. The SME shall solicit input from applicable stakeholders to ensure the effectiveness of the standard. Any suggested changes must be reviewed and approved by the designated document owner.

10.0 REFERENCES (REGULATION)

Alberta Regulation 125/2023 - Pipeline Rules

Part 4 - Ground Disturbance

CSA Z662-23 - Oil and Gas Pipeline System

10.5.5 Ground Disturbance

Ontario O. Reg. 210/01 - Oil and Gas Pipeline Systems

09 Ascertaining Pipeline Locations

10 No Interference with Pipeline

R.S.A. 2000 c. P-15 - Pipeline Act

32 Ground disturbance

42 Approval to undertake ground disturbance

45 Repair of damage

S.C. 2019, c. 28, s. 10 - Canadian Energy Regulator Act

180 Operation of pipeline

SOR/2016-124 - Canadian Energy Regulator Pipeline Damage Prevention Regulations - Authorizations

03 Locate Request

04 Duty to Inform

05 Designation of Temporary Prohibition Area

Version #: 3.2 Version Date: 2025-02-07



- 06 Authorization Under the Act Pipeline Company
- 07 Facility Authorization of Construction
- 10 Authorization Ground Disturbance Activity
- 11 Authorization Activity Required for Maintenance of Facility
- 12 Authorization Operation Across Pipeline
- 17 Transitional Provisions Excavation

SOR/2016-133 - Canadian Energy Regulator Pipeline Damage Prevention Regulations - Obligations of Pipeline Companies

- 02 One-call Centre
- 06 Obligations Following Request to Locate
- 08 Inspections and Field Observations
- 09 Inspections Deterioration
- 11 Obligation to Report
- 12 Records
- 16 Damage Prevention Program

SOR/2019-347 - International and Interprovincial Power Line Damage Prevention Regulations — Authorizations

- 05 General Provisions Locate request, Emergency, One-call Centre
- 06 General Provisions Duty to Inform
- 07 Authorizations Construction of facility
- 08 Authorizations Ground disturbance activity
- 09 Authorizations Operation across a power line
- SOR/86-304 Canada Occupational Health and Safety Regulations
 - 03.12 Temporary Structures and Excavations Excavation
- SOR/99-294 Canadian Energy Regulator Onshore Pipeline Regulations
 - 21 Right-of-way and Temporary Work Areas
 - 22 Crossing a Utility or Private Road

Title 49 CFR, Chapter 1, Subchapter D, Part 195 - Title 49 CFR - Transportation, Chapter 1 - Pipeline and Hazardous Materials Safety Administration, Department of Transportation, Subchapter D - Pipeline Safety, Part 195 - Transportation of Hazardous Liquids by Pipeline

- 195.252 Backfilling
- 195.440 Public awareness
- 195.442 Damage prevention program

Version #: 3.2 Version Date: 2025-02-07



Title 49 CFR, Chapter 1, Subchapter D, Part 196 - Title 49 CFR - Transportation, Chapter 196 - Pipeline and Hazardous Materials Safety Administration, Department of Transportation, Subchapter D - Pipeline Safety, Part 196 - Protection of Underground Pipelines from Excavation Activity

196.103 What must an excavator do to protect underground pipelines from excavation-related damage?

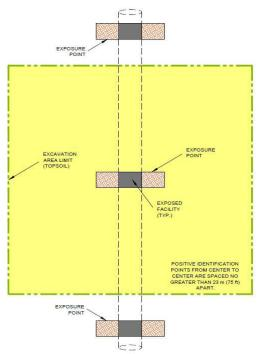
196.107 What must an excavator do if a pipeline is damaged by excavation activity?

196.109 What must an excavator do if damage to a pipeline from excavation activity causes a leak where product is released from the pipeline?

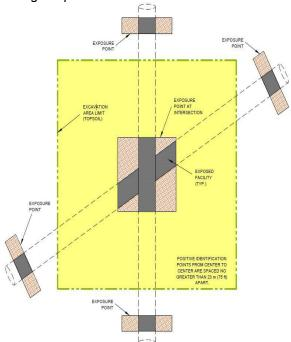


11.0 APPENDIX

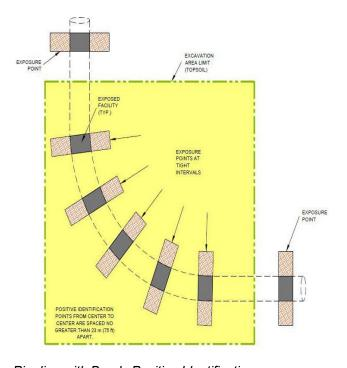
11.1 APPENDIX A - LOCATE METHODS



Straight Pipeline Positive Identification



Intersecting Facility Positive Identification



Pipeline with Bends Positive Identification



11.2 APPENDIX B - COLOR CODING

Color Coding

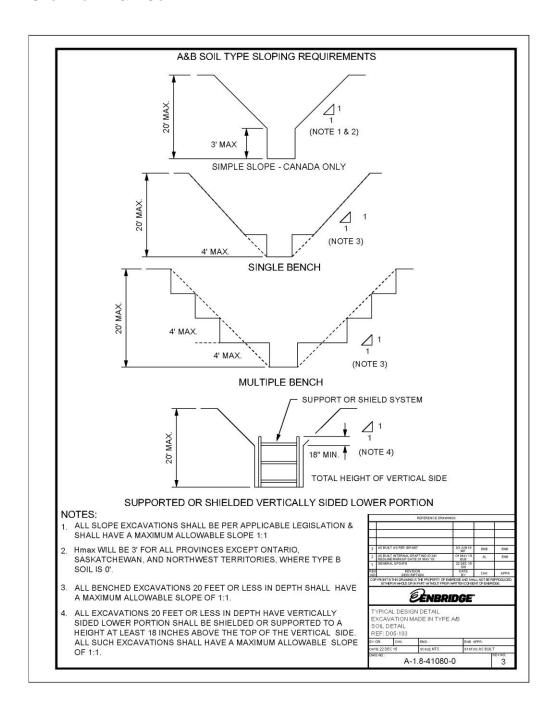
Color Code WHITE - Locate Boundary Area PINK - Temporary Survey Markings RED - Electric Power Lines, Cables, Conduit, and Lighting Cables YELLOW - Gas, Oil, Petroleum, or Gaseous Materials ORANGE - Communication, Alarm or Signal Lines, Cables or Conduit BLUE - Potable Water PURPLE - Reclaimed Water, Irrigation and Slurry Lines GREEN - Sewer and Drain Lines NOTE: the flagging color scheme below is unique to Enbridge PINK & WHITE STRIPES - Proposed Excavation Area

Color-coded surface marks (paint or a similar coating) should be used to indicate the locations and route of buried lines. To increase visibility, color-coded vertical markers (temporary stakes or flags) should supplement surface marks.



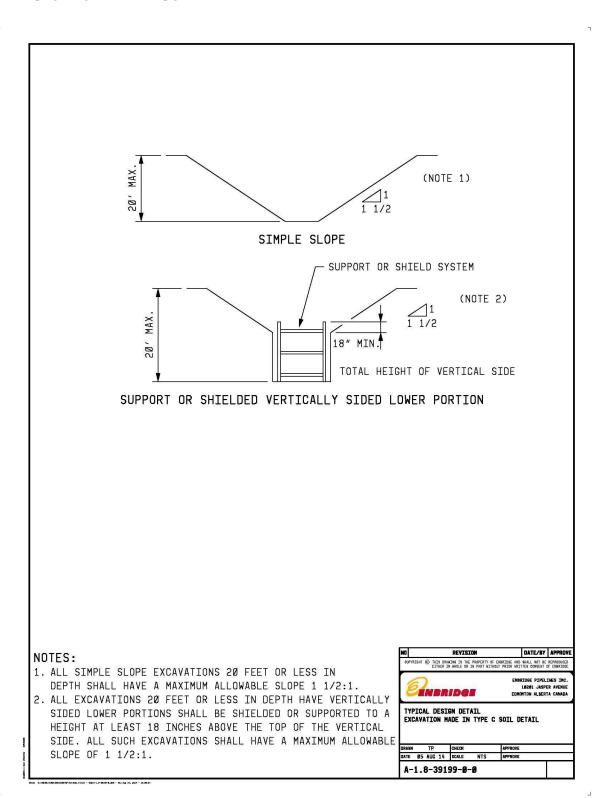
11.3 APPENDIX C - SLOPING REQUIREMENTS

SLOPING - A&B SOIL TYPE





SLOPING - C TYPE SOIL





11.4 APPENDIX D - GROUND DISTURBANCE PERMIT

PROJECT INFORMATION						
Date:	Time Issued:		Time Expired: Contractor:		(Max 1	2 hrs.)
Project Name: Facility Owner(s):	Site Location:		Station/Spread/KP or MP:			
	Lat					
Cafe work Darmit #	Long Safe work Permit # Excavation Depth: One call Ticket# (include subcontractor if applicable)					
Sale work Permit #	Excavation Depth.		(Start Time/Date)	cablej		
			(Start Time/Date)			
Work Description and Extent of Ground D	isturbance:					
Hazards/Special Conditions:						
"Written Agreements" makes reference	e to - Crossing, Construction, Road Us	se, Road Cross	sing, Proximity, Encroachment, Parallel and Right-	of-Way	Agreen	nents
> All permits are void during an emerger	ncy situation. Permits must be re-issu	ed or re-valid	ated after an emergency, change to the job descr			
the Company site Representative or th No answers for questions 1-10 require						
GROUND DISTURBANCE PACKAGE VERIFI	CATION (Planning Phase)	ina an expiant	adon in the comment section	YES	NO	N/A
1. Does each contractor performing groun	d disturbance have a valid one call tic	ket covering th	he entire locate boundary, including worksite			
access for the ground disturbance work th	at is being performed?			_	<u> </u>	_
Have all owner companies on the one be documented and retained in Groun	call ticket responded to the one call, w nd Disturbance Package\	ith either mar	kings or all clear notices (All clear notices shall			
		t may indicate	other possible buried facilities are present?			
Evidence such as: cathodic and teleph			ack of tree/shrub growth due to previous right			
of way, etc.						
 If applicable, have all completed verific If applicable, have all required Written 						l
6. Have all available records been compa	red, discrepancies resolved, and docur	nents retained	d? (e.g., line locate diagrams, drawings,	_		_
alignment sheets, blueprints, redlines,	as-builts, site photos, discrepancy dec	cision record)				
Are all underground pipelines, cathodi						
excavation and the Locate Boundary A 8. If applicable, has an Exposure Hole to				_	_	_
facilities that have been positively identifie	ed? (Required when exposure holes ar	e backfilled w	ith markers in place)			
9. If applicable, have all required pipelines	been depressurized or operated at a	reduced press	sure (Work on Enbridge Pipelines generally			
require Pipeline Integrity complete a revie						
and is readily available for review?	seen reviewed with all parties involved	in the ground	d disturbance activity during the pre-dig meeting,		<u> </u>	
Comments:						
GROUND DISTURBANCE (Execution Phase				YES	NO	N/A
11. Have all applicable facility owners bee	n given proper notification as required			YES	NO	N/A
11. Have all applicable facility owners bee	n given proper notification as required m) of the excavation site been Positive		ns and the written agreements? and maintained in accordance with company			
 Have all applicable facility owners bee Have all buried facilities within 16ft (5) 	n given proper notification as required m) of the excavation site been Positive ulations?	ly Identified a	and maintained in accordance with company			
Have all applicable facility owners bee Have all buried facilities within 16ft (3 standard, written agreements and reg	n given proper notification as required m) of the excavation site been Positive ulations? terms) been clearly established for the	ly Identified a operator and	and maintained in accordance with company spotter and all required personnel?	000	000	000
11. Have all applicable facility owners bee 12. Have all buried facilities within 16ft is standard, written agreements and rg 13. Has the Excavation Area (see defined t 14. Are temporary crossing ramps require	n given proper notification as required m) of the excavation site been Positive ulations? terms) been clearly established for the d and installed in accordance with the	ly Identified a operator and written agree	and maintained in accordance with company spotter and all required personnel? ements?	0 0 0 0	0 0	0 0
11. Have all applicable facility owners bee 12. Have all buried facilities within 16tt [3 standard, written agreements and reg 13. Has the Excavation Area (see defined t 14. Are temporary crossing ramps require 15. Has the Ground Disturbance training/	n given proper notification as required m) of the excavation site been Positive ulations? erms) been clearly established for the d and installed in accordance with the certification been verified for member	operator and written agree s of the work	and maintained in accordance with company spotter and all required personnel?	00000	0 0 0 00	00000
11. Have all applicable facility owners bee 12. Have all buried facilities within 16ft [3 standard, written agreements and reg 13. Has the Excavation Area [see defined t 14. Are temporary crossing ramps require 15. Has the Ground Disturbance training/ 16. Have the equipment operators been d	n given proper notification as required m) of the excavation site been Positive ulations? learns) been clearly established for the d and installed in accordance with the certification been verified for member lesignated as competent or (OQ for US	ely identified a operator and written agree is of the work only)?	and maintained in accordance with company spotter and all required personnel? ements? crew and the Ground Disturbance Supervisor?	0 00 0 0	0 00 0 0	0 00 00 0
11. Have all applicable facility owners bec 12. Have all buried facilities within 16R [5] 5. standard, written agreements and reg 13. Has the Excavation Area [see defined 14. Are temporary crossing ramps require 15. Has the Ground Disturbance training/ 16. Have the equipment operators been of 17. Are all required below grade facility or	in given proper notification as required m) of the excusation site been Positive latitions? serms] been clearly established for the d and installed in accordance with the certification been verified for member lesignated as competent or (QQ for US where representative(s) on site for the 4 where representative(s) on site for the 4	operator and written agree of the work only)? Sround Disturi	and maintained in accordance with company spotter and all required personnel? ements? crew and the Ground Disturbance Supervisor? bance Work?	0 0 00 0 0	0 0 0 0 0 0	0 0 0 0 0 0
11. Have all applicable facility owners bee 12. Have all buried facilities within 16ft (3 standard, written agreements and reg 13. Has the Excavation Area [see defined 14. Are temporary crossing ramps require 15. Has the Ground Disturbance training/ 16. Have the equipment operators been d 17. Are all required below grade facility on 18. For ground disturbance requiring buck	in given proper notification as required m) of the excavation site been Positive lustions? learning been clearly established for the d and installed in accordance with the certification been verified for member lesignated as competent or (OQ for US where representative(s) on site for the (lets with teeth, have the requirements	ely identified a operator and written agree is of the work only)? Ground Disturi and written a	ind maintained in accordance with company spotter and all required personnel? ements? crew and the Ground Disturbance Supervisor? bance Work? spproval been obtained and available?	0000000	0 0 0 0 0 0 0	0 0 0 00 0 00
11. Have all applicable facility owners because 12. Have all buried facilities within 19ft [3 standard, written agreements and registandard, written agreements and registal standard, written agreements and registal standard stan	in given proper notification as required m) of the excavation site been Positive ulations? serms] been clearly established for the d and installed in accordance with the dard installed in accordance with the certification been verified for member lesignated as competent or (OQ for US where representative[s] on site for the sets with teeth, have the requirements cetted from inadvertent contact and as gardiess of pile length or diameter] segratices of pile length or diameter]	operator and written agree s of the work only)? sound Disturi and written a upported in ac when excavation	ind maintained in accordance with company spotter and all required personnel? ements? crew and the Ground Disturbance Supervisor? bance Work? approval been obtained and available? coordance with Owners requirements on is in progress?	0 00 00 00 0 0	0 00 00 00 0 0	0 0 0 0 0 0 0 0
11. Have all applicable facility owners be standard, written agreements and reg 13. Has the Excavation Area [see defined 14. Are temporary crossing ramps require 15. Has the Ground Disturbance training/ 16. Have the equipment operators been d 17. Are all required below grade facility or 18. For ground disturbance requiring but 19. Are existing below grade facilities prot (Maximum of 20tt [6m] for Enbridge n O. Are spoils (with proper sloping), mate	in given proper notification as required in given proper notification as the execution proper proper proper as a proper pr	operator and written agree s of the work conly)? cround Disturi apported in ac when excavation (3 ft.) from	ind maintained in accordance with company ispotter and all required personnel? ements? crew and the Ground Disturbance Supervisor? bance Work? approval been obtained and available? cordance with Owners requirements on is in progress? the edge of excustation?	0000000	0 0 0 0 0 0 0	0 0 0 00 0 00
11. Have all applicable facility owners because it was all buried facilities within 16ft [5 standard, written agreements and reg 13. Has the Excavation Area [see defined 14. Are temporary crossing ramps require 15. Has the Ground Disturbance training/ 16. Have the equipment operators been of 17. Are all required below grade facility or 18. For ground disturbance requiring bud 9. Are existing below grade facilities prot [Maximum of 20ft [6m] for Enbridge n 20. Are spoils (with proper sioping), mater 14. Are workers and facilities protected in	in given proper notification as required in given proper notification as the execution proper proper proper as a proper pr	operator and written agree s of the work conly)? cround Disturi apported in ac when excavation (3 ft.) from	ind maintained in accordance with company spotter and all required personnel? ements? crew and the Ground Disturbance Supervisor? bance Work? approval been obtained and available? coordance with Owners requirements on is in progress?	0 00 00 00 0 0	0 00 00 00 0 0	0 0 0 0 0 0 0 0
11. Have all applicable facility owners becall the service of the standard, written agreements and registandard, written agreements and registandard, written agreements and registandard of the service	in given proper notification as required m) of the excavation site been Positive lustions? learning been clearly established for the d and installed in accordance with the d and installed in accordance with the certification been verified for member estignated as competent or (OQ for US where representative(s) on site for the (etc. with teeth, have the requirements ected from inadvertent contact and a gardiess of pipe length or disease and gardiess of pipe length or disease is and equipment set back at least 1 om loose rock, soil, or other objects the	operator and a written agree is of the work only)? Sround Disturi and upported in acyten excavation (3 ft.) from at could pose	ind maintained in accordance with company spotter and all required personnel? ements? crew and the Ground Disturbance Supervisor? bance Work? approval been obtained and available? coordance with Owners requirements on is in progress? the edge of excavation? a hazard by falling or rolling into the excavation	0 0 0 0 0 0 0 0 0	0 0 0 00 0 00 0 0	0 0 0 0 0 0 0 0 0
11. Have all applicable facility owners because 12. Have all buried facilities within 19ft [5] standard, written agreements and reg 13. Has the Excavation Area [see defined 14. Are temporary crossing ramps require 15. Has the Ground Disturbance training/ 16. Have the equipment operators been of 17. Are all required below grade facilities of 19. Are easiting below grade facilities produced (Maximum of 20ft [6m] for Enoinge n 20. Are spoils (with proper sloping), mate 14. Are workers and facilities protected from from the bucket?	in given proper notification as required m) of the excavation site been Positive ulations? learning been clearly established for the d and installed in accordance with the dard installed in accordance with the certification been verified for member lesignated as competent or (OQ for US where representative[s] on site for the lests with teeth, have the requirements cetted from insideretent contact and su- gardiess of pile length or dismeter] inists and equipment set back at least 1 om loose rock, soil, or other objects the and hazard controls (i.e. signs, physical and	ely identified a operator and elements of the work is only)? Soround Disturi and written a upported in ac when excavati in (3 ft.) from at could pose barriers, goal	ind maintained in accordance with company spotter and all required personnel? ements? crew and the Ground Disturbance Supervisor? bance Work? approval been obtained and available? coordance with Owners requirements on is in progress? the edge of excavation? a hazard by falling or rolling into the excavation I post, etc.] established to prevent contact and to	0 0 0 0 0 0 0 0 0 0 0	0 0 0 00 0 00 0 0 0	0 0 0 0 0 0 0 0 0 0 0
11. Have all applicable facility owners because it was all buried facilities within 16ft [5 standard, written agreements and reg 13. Has the Exavation Area [see defined 14. Are temporary crossing ramps require 15. Has the Ground Disturbance training/16. Have the equipment operators been of 17. Are all required below grade facility or 18. For ground disturbance requiring bud. 19. Are existing below grade facilities prot [Maximum of 20ft [6m] for Enbridge 10. Are spoils (with proper sioping), mate 21. Are workers and facilities protected for norm the bucklet. 22. Are above ground facilities identified a maintain a safe clearance? 23. Have Mechanical Clearances:	in given proper notification as required my of the excevation site been Positive ulastions? serms] been clearly established for the d and installed in accordance with the certification been verified for member esignated as competent or (OQ for US where representative(s) on site for the of eta with beeth, have the requirements acceded from inadvertent contact and as ggardies or pipe length or dismeterly inlies and equipment set back at least a on loose rock, soil, or other objects the and hazard controls (i.e. signs, physical blished in accordance with the writter to be described in accordance with the writter busined in accordance with the writter to be accordance with the writter properties of the properties of the controls of the control of the control of the contro	ely identified a operator and elements of the work is only)? Soround Disturi and written a upported in ac when excavati in (3 ft.) from at could pose barriers, goal	ind maintained in accordance with company spotter and all required personnel? ements? crew and the Ground Disturbance Supervisor? bance Work? approval been obtained and available? coordance with Owners requirements on is in progress? the edge of excavation? a hazard by falling or rolling into the excavation I post, etc.] established to prevent contact and to	0 0 0 00 0 00 0 0	0 0 0 00 0 00 0 0	0 0 0 00 0 00 0 0
11. Have all applicable facility owners because II and the all buried facilities within 16ft [5 standard, written agreements and reg 13. Has the Euroveion Area [see defined 14. Are temporary crossing ramps require 15. Has the Ground Disturbance training/ 16. Have the equipment operators been of 17. Are all required below grade facility on 18. For ground disturbance requiring bud 19. Are existing below grade facilities prot [Maximum of 20ft [6m] for Enbridge 10. Are spoils (with proper sloping), mater 12. Are workers and facilities protected for or from the bucket? 12. Are workers and facilities protected from the bucket? 13. Have Mechanical Clearances been esta Required Mechanical Clearances leen esta Required Mechanical Clearances	in given proper notification as required my of the excevation site been Positive ulastions? serms] been clearly established for the d and installed in accordance with the certification been verified for member esignated as competent or (OQ for US where representative(s) on site for the of eta with beeth, have the requirements acceded from inadvertent contact and as ggardies or pipe length or dismeterly inlies and equipment set back at least a on loose rock, soil, or other objects the and hazard controls (i.e. signs, physical blished in accordance with the writter to be described in accordance with the writter busined in accordance with the writter to be accordance with the writter properties of the properties of the controls of the control of the control of the contro	ely identified a operator and elements of the work is only)? Soround Disturi and written a upported in ac when excavati in (3 ft.) from at could pose barriers, goal	ind maintained in accordance with company spotter and all required personnel? ements? crew and the Ground Disturbance Supervisor? bance Work? approval been obtained and available? coordance with Owners requirements on is in progress? the edge of excavation? a hazard by falling or rolling into the excavation I post, etc.] established to prevent contact and to	0 0 0 00 0 00 0 0 0 0	0 0 0 00 0 00 0 0 0 0 0	0 0 0 00 0 00 0 0 0 0 0
11. Have all applicable facility owners be standard, written agreements and reg 13. Has the Excavation Area [see defined 13. Has the Excavation Area [see defined 13. Has the Excavation Area [see defined 15. Has the Foround Disturbance training/16. Have the equipment operators been d 17. Are all required below grade facilities prof. [Maximum of 20th [6m] for Enoising John Area 2018, For ground disturbance requiring back 19. Are soils (with proper sioping), mater 20. Are spoils (with proper sioping), mater and the solution of the solutio	in given proper notification as required proper proper notification as the proper control of the proper prop	operator and written agree is of the work only]? Ground Disturi and written a papported in active when excevation at could pose barriers, goal agreements in agreements agreements in agreements agreements agreements agreements agreements agreements agreement agreem	ind maintained in accordance with company ispotter and all required personnel? ements? crew and the Ground Disturbance Supervisor? bance Work? approval been obtained and available? coordance with Owners requirements on is in progress? the edge of excavation? a hazard by falling or rolling into the excavation I post, etc.] established to prevent contact and to and/or owner requirements?	0 0 0 0 0 0 0 0 0 0 0 0 0	0 0 0 0 0 0 0 0 0 0 0 0 0 0 2	
11. Have all applicable facility owners be standard, written agreements and reg 13. Has the Excavation Area [see defined 13. Has the Excavation Area [see defined 13. Has the Excavation Area [see defined 15. Has the Foround Disturbance training/16. Have the equipment operators been d 17. Are all required below grade facilities prof. [Maximum of 20th [6m] for Enoising John Area 2018, For ground disturbance requiring back 19. Are soils (with proper sioping), mater 20. Are spoils (with proper sioping), mater and the solution of the solutio	in given proper notification as required injury proper notification as the proper pr	operator and operator and operator and written agree to of the work only!? Sround Disturt and written a proported in activation in 3 ft.) from at could pose barriers, goal agreements a line the Ground in the Grou	ind maintained in accordance with company ispotter and all required personnel? ements? crew and the Ground Disturbance Supervisor? bance Work? approval been obtained and available? coordance with Owners requirements on is in progress? the edge of excavation? a hazard by falling or rolling into the excavation of post, etc.) established to prevent contact and to and/or owner requirements?	0 0 0 0 0 0 0 0 0 0 0 0	0 0 0 00 0 00 0 0 0 0 0	0 0 0 00 0 00 0 0 0 0 0
11. Have all applicable facility owners best and ard, written agreements and reg 13. Has the Exawation Area [see defined 13. Has the Exawation Area [see defined 13. Has the Exawation Area [see defined 15. Has the Ground Disturbance training/ 16. Have the equipment operators been d 17. Are all required below grade facilities prof. [Maximum of 20tf. [6m] for Enbridge n 20. Are spoils (with proper sloping), materials and the substantial of the substantial safe clearance? 12. Are above ground hacilities protected from from the busket? 13. Have Mechanical Clearances been esta Required Mechanical Clearances and the clearances and the clearances are substantial to the clearances are substantial to the clearances and the clearances are substantial to the clearances are substantial	in given proper notification as required in of the excavation site been Positive ulasions? errorg) been clearly established for the dead and installed in accordance with the certification been verified for member iesignated as competent or (OQ for US where representative(s) on site for the (ets with teeth, have the requirements acceted from inadvertent contact and as ggardies of pipe length or dismeter) initials and equipment set back is teast to om loose rock, soil, or other objects the und hazard controls (i.e. signs, physical bilished in accordance with the written ice? redfined (as-built) and copies retained to the proposed backfill work, in accordance to the proposed backfill work, in accordance to the proposed backfill work, in accordance impact their facilities prior to the proposed impact their facilities prior to the pro-	ey identified a operator and written agree is of the work. sonly !? Sround Distur! and written a upported in a when excessible in {3 ft.} from at could pose barriers, goal in the Ground ordance with posed backfill.	ind maintained in accordance with company spotter and all required personnel? ements? crew and the Ground Disturbance Supervisor? bance Work? approval been obtained and available? coordance with Owners requirements on is in progress; the edge of excavation? a hazard by falling or rolling into the excavation lipost, etc.) established to prevent contact and to and/or owner requirements? d Disturbance Package for future reference? the written agreements: workt (Rep. Name)		0 0 0 00 0 00 0 0 0 0 0 0 20	
11. Have all applicable facility owners because 12. Have all buried facilities within 16ft [5 standard, written agreements and reg 13. Has the Euroveion Area [see defined 14. Are temporary crossing ramps require 14. Are temporary crossing ramps require 15. Has the Ground Disturbance training/ 16. Have the equipment operators been of 17. Are all required below grade facility or 18. For ground disturbance requiring bud 19. Are existing below grade facilities prot [Maximum of 20ft [6m] for Enbridge n 20. Are spoils [with proper sloping], mater 12. Are workers and facilities protected for or from the bucket? 12. Are above ground facilities identified a maintain a safe clearance? 13. Have Mechanical Clearances been esta Required Mechanical Clearances 12. Have all newly installed facilities been 24. Have all newly installed facilities been 26. Will the facility owner representatives.	in given proper notification as required injury of the excavation site been Positive injury of the excavation site been Positive injury of the excavation site of the certification of the certification been verified for member lesignated as competent or [OQ for US where representative[s] on site for the cets with beeth, have the requirements ceted from inadvertent contact and sa- grardiess of pipe length or diameter] in initial and equipment set back at least 1, in into loose rock, soil, or other objects the and hazard controls (i.e. signs, physical bilished in accordance with the writter ince! redfined (as-built) and copies retained in to the propulsed backfill work, in acc inspect their facilities prior to the pro in of vermeted to be on site. (Rep. N.	operator and written agree or of the work or of the work or only it is and written a apported in a children and written a apported in a children as a could pose to barriers, goal a agreements it in the Groun or dance with posents are the could pose to the children are the could pose the cou	ind maintained in accordance with company spotter and all required personnel? ements? crew and the Ground Disturbance Supervisor? bance Work? sporoval been obtained and available? coordance with Owners requirements on is in progress; the edge of excavation? a hazard by falling or rolling into the excavation l post, etc.] established to prevent contact and to and/or owner requirements? d Disturbance Package for future reference? the written agreements? work? (Rep. Name) [Phone]	0 0 0 0 0 0 0 0 0 0 0 0	0 0 0 0 0 0 0 0 0 0 0 0 0 0 2	0 0 0 00 0 00 0 0 0 0 0 N
11. Have all applicable facility owners because all buried facilities within 16ft [5 standard, written agreements and reg 13. Has the Excavation Area [see defined 13. Has the Excavation Area [see defined 14. Are temporary crossing ramps require 15. Has the Ground Disturbance training/ 16. Have the equipment operators been d 17. Are all required below grade facilities prot (Maximum of 20ft [6m] for Enbridge n O. Are spoils (with proper sloping), mate 19. Are existing below grade facilities prot (Maximum of 20ft [6m] for Enbridge n O. Are spoils (with proper sloping), mate 12. Are workers and facilities protected from from the busket? 12. Are above ground facilities identified a maintains as facilities (Learnance? 13. Have Mechanical Clearances 23. Have all newly installed facilities been 15. Have facility owner representative decility owner representative decilities are provided to the control of the contro	in given proper notification as required in given proper notification as required and installed in accordance with the certification been verified for member lesignated as competent or (OQ for US where representative(s) on size for the cette with teeth, have the requirements extend from inadvertent contact and as ggardies of pipe length or dismeterly installed and proper size of the cetted from inadvertent contact and segardies of pipe length or dismeterly installed from inadvertent contact and segardies of pipe length or dismeterly installed from inadvertent contact and segardies of pipe length or dismeterly installed from the thin and properties of the properties of the cetter of the cetter of the cetter of the cetter of the cetter of the cetter of cetter	operator and written agree so of the work only it is only in the second to barriers, goal barriers, goal is agreements it in the Ground ordance with operators of the second only it is only in the Ground ordance with operators of the second ordance with operators of the second of the second ordance with operators	ind maintained in accordance with company spotter and all required personnel? ements? crew and the Ground Disturbance Supervisor? bance Work? sporoval been obtained and available? coordance with Owners requirements on is in progress? the edge of excavation? a hazard by falling or rolling into the excavation of post, etc.) established to prevent contact and to and/or owner requirements? d Disturbance Package for future reference? the written agreements? d Disturbance Package for future reference? the written agreements? work! (Rep. Name) [Phone] ands and communicated with all workers?	0 0 0 0 0 0 0 0 0 0 0 0	0 0 0 0 0 0 0 0 0 0 0 0 0 0	
11. Have all applicable facility owners be standard, written agreements and reg 13. Has the Excavation Area [see defined 13. Has the Excavation Area [see defined 13. Has the Excavation Area [see defined 14. Are temporary crossing ramps require 15. Has the Ground Disturbance training/ 16. Have the equipment operators been of 17. Are all required below grade facilities prot (Maximum of 20tt [6m] for Enbridge n O. Are spoils (with proper sloping), mate 19. Are existing below grade facilities prot (Maximum of 20tt [6m] for Enbridge n O. Are spoils (with proper sloping), mate 12. Are workers and facilities protected for or from the busket? 12. Are above ground facilities identified a maintain a safe clearance? 13. Have Mechanical Clearances been esta Required Mechanical Clearances 19. Have facility owners been notified price. 15. Have the facility owners been notified price. 16. Will the facility owners been notified price. 17. Have the required backful clearances 19. Have facility owners been notified price. 18. Have an external corrozion control large. 19. Have the required backful clearances 19. Have the required backful clearances 19. Have 19. Have the required backful clearances 19. Have the required backful clearances 19. Will warming measures (posts, cautio	in given proper notification as required my of the excavation site been Positive ulasticins? Jerms Joean clearly established for the dand installed in accordance with the certification been verified for member estignated as competent or (OQ for US were representative(s) on site for the detailed with the established in the certification been verified for member established in some possible of the cets with the teth, have the requirements exceted from inadvertent contact and as ggardies or pipe length or dismeter) via the cets with the established or other possible size of the cets with the design of the cets with the winter of the proposed backfird work, in acc inspect their facilities prior to the proposed of exempted to be on size. (Rep. Neene established in accordance with the cetion report been completed prior to ection report been completed prior to	operator and written agree or of the work or only? Should be a could be a cou	ind maintained in accordance with company spotter and all required personnel? ements? crew and the Ground Disturbance Supervisor? bance Work? sporoval been obtained and available? coordance with Owners requirements on is in progress; the edge of excavation? a hazard by falling or rolling into the excavation l post, etc.] established to prevent contact and to and/or owner requirements? d Disturbance Package for future reference? the written agreements? work? (Rep. Name) [Phone]	0 0 0 0 0 0 0 0 0 0 0 0 0		
11. Have all applicable facility owners because 12. Have all buried facilities within 16ft [5 standard, written agreements and reg 13. Has the Exavation Area [see defined 14. Are temporary crossing ramps require 15. Has the Ground Disturbance training/ 16. Have the equipment operators been of 17. Are all required below grade facility on 18. For ground disturbance requiring bud 19. Are existing below grade facilities prot [Maximum of 20ft [6m] for Enbridge 10. Are spoils (with proper sioping), mate 21. Are workers and facilities protected for norm the bucket? 22. Are above ground facilities identified a maintain a safe clearance? 23. Have Mechanical Clearances 23. Have we facility owners been notified print and the proper spoil of the facility owners been notified print 15. Will the facility owners been notified print 26. Will the facility owner representative decir 27. Have the required backfill clearances 28. Has an external corrosion control insp. 9. Will warning measures [boards, cautio facilities where required!	in given proper notification as required my of the excavation site been Positive ulasticines? Jerms] been clearly established for the dand installed in accordance with the certification been verified for member esignated as competent or (OQ for US wher representative(s) on site for the detailed with the etablished in the requirements acceded from inadvertent contact and segardies or pipe length or dismeter) with same designation of the control of the	operator and written agree or of the work or only? Should be a could be a cou	ind maintained in accordance with company spotter and all required personnel? ments? crew and the Ground Disturbance Supervisor? bance Work? approval been obtained and available? cordance with Owners requirements on is in progress? the edge of excavation? a basard by falling or rolling into the excavation i post, etc.) established to prevent contact and to and/or owner requirements? d Disturbance Package for future reference? the written agreements? d Disturbance Package for future reference? the written agreements? source (Rep. Name) prone) great and communicated with all workers? qualified worker? (Required for Embridge pipelines)		0 0 0 0 0 0 0 0 0 0 0 0 0 0 0 0 0 0 0 0	
11. Have all applicable facility owners be standard, written agreements and reg 13. Has the Excavation Area [see defined 13. Has the Excavation Area [see defined 13. Has the Excavation Area [see defined 14. Are temporary crossing ramps require 15. Has the Ground Disturbance training/ 16. Have the equipment operators been of 17. Are all required below grade facilities prot (Maximum of 20tt [6m] for Enbridge n O. Are spoils (with proper sloping), mate 19. Are existing below grade facilities prot (Maximum of 20tt [6m] for Enbridge n O. Are spoils (with proper sloping), mate 12. Are workers and facilities protected for or from the busket? 12. Are above ground facilities identified a maintain a safe clearance? 13. Have Mechanical Clearances been esta Required Mechanical Clearances 19. Have facility owners been notified price. 15. Have the facility owners been notified price. 16. Will the facility owners been notified price. 17. Have the required backful clearances 19. Have facility owners been notified price. 18. Have an external corrozion control large. 19. Have the required backful clearances 19. Have the required backful clearances 19. Have 19. Have the required backful clearances 19. Have the required backful clearances 19. Will warming measures (posts, cautio	in given proper notification as required my of the excavation site been Positive ulasticines? Jerms] been clearly established for the dand installed in accordance with the certification been verified for member esignated as competent or (OQ for US wher representative(s) on site for the detailed with the etablished in the requirements acceded from inadvertent contact and segardies or pipe length or dismeter) with same designation of the control of the	operator and written agree or of the work or only? Should be a could be a cou	ind maintained in accordance with company spotter and all required personnel? ments? crew and the Ground Disturbance Supervisor? bance Work? approval been obtained and available? cordance with Owners requirements on is in progress? the edge of excavation? a basard by falling or rolling into the excavation i post, etc.) established to prevent contact and to and/or owner requirements? d Disturbance Package for future reference? the written agreements? d Disturbance Package for future reference? the written agreements? source (Rep. Name) prone) great and communicated with all workers? qualified worker? (Required for Embridge pipelines)	0 0 0 0 0 0 0 0 0 0 0 0 0		
11. Have all applicable facility owners bee 12. Have all buried facilities within 16ft [5 standard, written agreements and reg 13. Has the Euroveion Area [see defined 14. Are temporary crossing ramps require 14. Are temporary crossing ramps require 15. Has the Ground Disturbance training/ 16. Have the equipment operators been of 17. Are all required below grade facility or 18. For ground disturbance requiring bud 19. Are existing below grade facilities prof. [Maximum of 20ft [6m] for Enbridge 19. Are existing below grade facilities prof. [Maximum of 20ft [6m] for Enbridge 12. Are workers and facilities protected from the bucket? 12. Are workers and facilities protected from the bucket? 13. Have Mechanical Clearances been esta Required Mechanical Clearances 12. Have Mechanical Clearances to the season of the season o	in given proper notification as required my of the excavation site been Positive site of the excavation site been Positive stablished for the dand installed in accordance with the certification been verified for member exiginated as competent or (OQ for US were representative(s) on site for the detailed by the extensive stablished in section site of the extensive stablished in section from indexect from the proposed bactfill work, in accinate from the proposed bactfill work in the propos	by identified a operator and written agree so of the work or only !? Ground Disturt and written a apported in a when excessible in [3 ft.] from at could pose barriers, goal a greements it in the Ground or dence with posed barriers and a pose barriers and a specific to the pose a pose a post post a post a post post a post post a post pos	ind maintained in accordance with company is potter and all required personnel? Ements? Crew and the Ground Disturbance Supervisor? Ibance Work? Supproval been obtained and available? Coordance with Owners requirements on is in progress. The edge of excavation? In a hazard by falling or rolling into the excavation I post, etc.] established to prevent contact and to and/or owner requirements? Id Disturbance Package for future reference? The written agreements? Id Disturbance Package for future reference? The written agreements? Work? [Rep. Name] Finnel Bards and communicated with all workers? Justified worker? [Required for Embridge pipelines] Cility to alert future excavators of installed		0 0 0 0 0 0 0 0 0 0 0 0 0 0 0 0 0 0 0 0	
11. Have all applicable facility owners because 12. Have all buried facilities within 16ft [5 standard, written agreements and reg 13. Has the Excavation Area [see defined 13. Has the Excavation Area [see defined 13. Has the Ercavation Area [see defined 14. Are temporary crossing ramps require 15. Has the Ground Disturbance training/ 16. Have the equipment operators been of 17. Are all required below grade facilities prot (Maximum of 20ft [6m] for Enbridge n O. Are spoils (with proper sloping), mate 18. Are workers and facilities protected from from the busket? 12. Are above ground facilities identified or maintain a safe clearance? 12. Have Mechanical Clearances been exta Required Mechanical Clearan Results (Maximum 16 see 16 see 16 see 16 see 16 see 16 see 17 see 17 see 17 see 17 see 17 see 18 see 1	in given proper notification as required in given proper notification as required and in the proper positive ulasions? Formal peen clearly established for the dam of installed in accordance with the certification been verified for member lesignated as competent or (OQ for US where representative(s) on site for the clear with teeth, have the requirements extend from inadvertent contact and suggardies of pipe length or dismeterly using a decipied of the clear with teeth, have the requirements as the clear site and equipment set back at least 1 om loose rock, soil, or other objects than hazard controls (i.e. signs, physical bilished in accordance with the writter ince? redfined (as-built) and copies retained to the proposed between the proposed proper in second proper their properties of the pro	by identified a operator and written agree so of the work. only it is foround Disturi and written a upported in a children at a could pose it barriers, goal is agreements in the Ground posed backfill amelumpany stand backfill is me to order the foround and the foround a	ind maintained in accordance with company is potter and all required personnel? ements? crew and the Ground Disturbance Supervisor? bance Work? pproval been obtained and available? coordance with Owners requirements on is in progress? the edge of excavation? a hazard by falling or rolling into the excavation I post, etc.] established to prevent contact and to and/or owner requirements? d Disturbance Package for future reference? the written agreements? work? (Rep. Name)		0 0 0 0 0 0 0 0 0 0 0 0 0 0 0 0 0 0 0 0	
11. Have all applicable facility owners bee 12. Have all buried facilities within 16ft [5 standard, written agreements and reg 13. Has the Euroveion Area [see defined 14. Are temporary crossing ramps require 14. Are temporary crossing ramps require 15. Has the Ground Disturbance training/ 16. Have the equipment operators been of 17. Are all required below grade facility or 18. For ground disturbance requiring bud 19. Are existing below grade facilities prof. [Maximum of 20ft [6m] for Enbridge 19. Are existing below grade facilities prof. [Maximum of 20ft [6m] for Enbridge 12. Are workers and facilities protected from the bucket? 12. Are workers and facilities protected from the bucket? 13. Have Mechanical Clearances been esta Required Mechanical Clearances 12. Have Mechanical Clearances to the season of the season o	in given proper notification as required my of the excavation site been Positive site of the excavation site been Positive stablished for the dand installed in accordance with the certification been verified for member exiginated as competent or (OQ for US were representative(s) on site for the detailed by the extensive stablished in section site of the extensive stablished in section from indexect from the proposed bactfill work, in accinate from the proposed bactfill work in the propos	by identified a operator and written agree so of the work or only !? Ground Disturt and written a apported in a when excessible in [3 ft.] from at could pose barriers, goal a greements it in the Ground or dence with posed barriers and a pose barriers and a specific to the pose a pose a post post a post a post post a post post a post pos	ind maintained in accordance with company is potter and all required personnel? ements? crew and the Ground Disturbance Supervisor? bance Work? pproval been obtained and available? coordance with Owners requirements on is in progress? the edge of excavation? a hazard by falling or rolling into the excavation I post, etc.] established to prevent contact and to and/or owner requirements? d Disturbance Package for future reference? the written agreements? work? (Rep. Name)		0 0 0 0 0 0 0 0 0 0 0 0 0 0 0 0 0 0 0 0	
11. Have all applicable facility owners because 12. Have all buried facilities within 16ft [5 standard, written agreements and reg 13. Has the Excavation Area [see defined 13. Has the Excavation Area [see defined 13. Has the Ercavation Area [see defined 14. Are temporary crossing ramps require 15. Has the Ground Disturbance training/ 16. Have the equipment operators been of 17. Are all required below grade facilities prot (Maximum of 20ft [6m] for Enbridge n 20. Are spoils (with proper sloping), mater 20ft [6m] by a consisting brown of 20ft [6m] for Enbridge n 20. Are spoils (with proper sloping), mater and 15 standard 15	in given proper notification as required in given proper notification as required and in the proper positive distinctions? I will be a made and installed in accordance with the certification been verified for member lesignated as competent or (OQ for US where representative(s) on size for the 4 tests with teeth, have the requirements extend from inadvertent contact and suggerdless of pipe length or dismeterly a size of the size with teeth, have the requirements as the contract and suggerdless of pipe length or of simeterly a size of the proper size of the properties of the properti	operator and written agree so of the work only !? only !! only !	ind maintained in accordance with company is potter and all required personnel? Ements? Crew and the Ground Disturbance Supervisor? Dance Work? Exproved been obtained and available? Coordance with Owners requirements on is in progress; the edge of excavation? a hazard by falling or rolling into the excavation I post, etc.] established to prevent contact and to and/or owner requirements? I Disturbance Package for future reference? the written agreements? Work? (Rep. Name) [Prone] ands and communicated with all workers? Justified worker? (Required for Enbridge pipelines) cility to alert future excavators or installed we been met, and are understood by everyone in we been met, and are understood by everyone in		0 0 0 0 0 0 0 0 0 0 0 0 0 0 0 0 0 0 0 0	
11. Have all applicable facility owners because 12. Have all buried facilities within 16ft [5 standard, written agreements and reg 13. Has the Excavation Area [see defined 13. Has the Excavation Area [see defined 13. Has the Ercavation Area [see defined 14. Are temporary crossing ramps require 15. Has the Ground Disturbance training/ 16. Have the equipment operators been of 17. Are all required below grade facilities prot (Maximum of 20ft [6m] for Enbridge n O. Are spoils (with proper sloping), mate 18. Are workers and facilities protected from from the busket? 12. Are above ground facilities identified or maintain a safe clearance? 12. Have Mechanical Clearances been exta Required Mechanical Clearan Results (Maximum 16 see 16 see 16 see 16 see 16 see 16 see 17 see 17 see 17 see 17 see 17 see 18 see 1	in given proper notification as required in given proper notification as required and in the proper positive ulasions? Formal peen clearly established for the dam of installed in accordance with the certification been verified for member lesignated as competent or (OQ for US where representative(s) on site for the clear with teeth, have the requirements extend from inadvertent contact and suggardies of pipe length or dismeterly using a decipied of the clear with teeth, have the requirements as the clear site and equipment set back at least 1 om loose rock, soil, or other objects than hazard controls (i.e. signs, physical bilished in accordance with the writter ince? redfined (as-built) and copies retained to the proposed between the proposed proper in second proper their properties of the pro	by identified a operator and written agree so of the work. only it is foround Disturi and written a upported in a children at a could pose it barriers, goal is agreements in the Ground posed backfill amelumpany stand backfill is me to order the foround and the foround a	ind maintained in accordance with company is potter and all required personnel? Ements? Crew and the Ground Disturbance Supervisor? Dance Work? Exproved been obtained and available? Coordance with Owners requirements on is in progress; the edge of excavation? a hazard by falling or rolling into the excavation I post, etc.] established to prevent contact and to and/or owner requirements? I Disturbance Package for future reference? the written agreements? Work? (Rep. Name) [Prone] ands and communicated with all workers? Justified worker? (Required for Enbridge pipelines) cility to alert future excavators or installed we been met, and are understood by everyone in we been met, and are understood by everyone in		0 0 0 0 0 0 0 0 0 0 0 0 0 0 0 0 0 0 0 0	
11. Have all applicable facility owners because 12. Have all buried facilities within 16ft [5 standard, written agreements and reg 13. Has the Excavation Area [see defined 13. Has the Excavation Area [see defined 15. Has the Ground Disturbance training/ 16. Have the equipment operators been d 17. Are all required below grade facility or 18. For ground disturbance requiring bud 18. For ground disturbance requiring bud 19. Are existing below grade facilities prot (Maximum of 20ft [6m] for Enbridge n 20. Are spoils (with proper sloping), mater 19. Are existing below grade facilities protected from from the bucket? 12. Are above ground facilities identified or maintain a safe clearance? 12. Have Mechanical Clearance been exta Required Mechanical Clearance 18. Have Mechanical Clearance 19. Have had the protection of the 18. Have had the protection of the 18. Will the facility owner representative deciding the 19. Will warm greasures (soards, cautio facilities where required? 13. Have Open Excavations been appropriate where required? 13. Have Open Excavations been appropriate protection of the 18 of 1	in given proper notification as required in given proper notification as required and in the proper positive distinctions? I will be a made and installed in accordance with the certification been verified for member lesignated as competent or (OQ for US where representative(s) on size for the 4 tests with teeth, have the requirements extend from inadvertent contact and suggerdless of pipe length or dismeterly a size of the size with teeth, have the requirements as the contract and suggerdless of pipe length or of simeterly a size of the proper size of the properties of the properti	operator and written agree so of the work only !? only !! only !	ind maintained in accordance with company is potter and all required personnel? In the company is possible to the company is provided by the contained and available? Coordance with Owners requirements on is in progress; the edge of excavation? It is a hazard by falling or rolling into the excavation of post, etc.] established to prevent contact and to and/or owner requirements? If the written agreements? If the plant is and communicated with all workers? If the plant is and communicated with all workers? If the plant is a progress of installed If the plant is the company in the plant is a plant in the company in the company in the company is a plant in the company in the		0 0 0 0 0 0 0 0 0 0 0 0 0 0 0 0 0 0 0 0	
11. Have all applicable facility owners because 12. Have all buried facilities within 16ft [5 standard, written agreements and reg 13. Has the Exavation Area [see defined 14. Are temporary crossing ramps require 15. Has the Ground Disturbance training/ 16. Have the equipment operators been of 17. Are all required below grade facility or 18. For ground disturbance requiring bud 18. For ground disturbance requiring bud 19. Are existing below grade facilities prot [Maximum of 20ft [6m] for Enbridge 10. Are spoils (with proper sioping), mate 21. Are above ground facilities protected find the proper sioping of 18. For ground facilities and facilities are clearance? 23. Have Mechanical Clearances 23. Have Mechanical Clearances 24. Have all nearly installed facilities been 23. Have the required backfill clearances 27. Have the required backfill clearances 28. Has an external corrosion control insp 29. Will warning measures [boards, cautio facilities where required 19. Have the required backfill clearances 21. Have the required backfill clearances 22. Have the required backfill clearances 23. Have the required backfill clearances 24. Have all near representative decir 27. Have the required backfill clearances 21. Have the required backfill clearances 22. Have the required backfill clearances 23. Have the required backfill clearances 21. Have the required backfill clearances 22. Have the required backfill clearances 22. Have the required backfill clearances 22. Have the required backfill clearances 23. Have the required backfill clearances 24. Have all near the facilities where representatives decir 27. Have the required backfill clearances 29. Will warning measures [boards, cautio facilities where required?] 30. Have Open Excavations been appropriate 30. Have open 25. Hav	in given proper notification as required my of the excavation site been Positive upon the excavation site been Positive upon the excavation site been Positive upon the extending the except of the dark site and and installed in accordance with the certification been verified for member essignated as competent or (OQ for US where representative(s) on site for the otto with the teeth, have the requirements exceted from inadvertent contact and suggardies or pipe length or dismeterly a law to the example of the extension of the example of the ex	ey identified a operator and written agree or of the work or only it is and written a apported in a children and written a apported in a children at could pose a barriers, goal a agreements it in the Groun or dence with posed in a greements of the front of the fron	ind maintained in accordance with company is potter and all required personnel? In the company is possible to the company is provided by the contained and available? Coordance with Owners requirements on is in progress; the edge of excavation? It is a hazard by falling or rolling into the excavation of post, etc.] established to prevent contact and to and/or owner requirements? If the written agreements? If the plant is and communicated with all workers? If the plant is and communicated with all workers? If the plant is a progress of installed If the plant is the company in the plant is a plant in the company in the company in the company is a plant in the company in the		0 0 0 0 0 0 0 0 0 0 0 0 0 0 0 0 0 0 0 0	
11. Have all applicable facility owners because 12. Have all buried facilities within 16ft [5 standard, written agreements and reg 13. Has the Excavation Area [see defined 13. Has the Excavation Area [see defined 15. Has the Ground Disturbance training/ 16. Have the equipment operators been d 17. Are all required below grade facility or 18. For ground disturbance requiring bud 18. For ground disturbance requiring bud 19. Are existing below grade facilities prot (Maximum of 20ft [6m] for Enbridge n 20. Are spoils (with proper sloping), mater 19. Are existing below grade facilities protected from from the bucket? 12. Are above ground facilities identified or maintain a safe clearance? 12. Have Mechanical Clearance been exta Required Mechanical Clearance 18. Have Mechanical Clearance 19. Have had the protection of the 18. Have had the protection of the 18. Will the facility owner representative deciding the 19. Will warm greasures (soards, cautio facilities where required? 13. Have Open Excavations been appropriate where required? 13. Have Open Excavations been appropriate protection of the 18 of 1	in given proper notification as required my of the excavation site been Positive ulasions? errord been clearly established for the dand installed in accordance with the certification been verified for member lesignated as competent or (OQ for US where representative(s) on site for the clear with the test, have the requirements exist with teeth, have the requirements exist with teeth, have the requirements and the site of the clear with the written contained and the site of the clear with the written core; and the clear with the written core? redined (as-built) and copies retained to the proposed beautiful work, in accordance with the written core; and the clear with the clear the clear with the written core; and the clear with the written clear with the proposed period to the proposed period with the installitety safety guarded? [Print] [Print] [Print]	by identified a operator and written agree so of the work. only it is only in the Grounu or dance with posed backfill is only it is on of the faction of the factio	ind maintained in accordance with company is potter and all required personnel? ements? crew and the Ground Disturbance Supervisor? bance Work? pproval been obtained and available? coordance with Owners requirements on is in progress? the edge of excavation? a hazard by falling or rolling into the excavation I post, etc.) established to prevent contact and to and/or owner requirements? d Disturbance Package for future reference? the written agreements? work? (Rep. Name) [Phone] ards and communicated with all workers? quelified worker? (Required for Enbridge pipelines) cility to alert future excavators or installed we been met, and are understood by everyone in		0 0 0 0 0 0 0 0 0 0 0 0 0 0 0 0 0 0 0 0	

Distribution: White – Permit Receiver, Gold – Permit Issuer Retain white cop

VERSION 3 (February 21, 2023

ENB-FRM-0040



11.5 APPENDIX E – WORKING EXCAVATION CHECKLIST

	location:	Сотра пу:	
	ribe purpose intent of exca vation:		
1	classification (circle): Type A, Type B, Type C	Excavation depth:	
N	ERAL EXCAVATION RULES:		Yes N/A
	Has existing excavations, adjacent areas, and worker daily before starting work and will it b	protection systems for above grade facilities been inspe- be assessed as needed throughout the shift?	cted by a competent
I		that could pose a hazard by falling or rolling into the ex	cavation?
I	Have spoil piles, materials, and equipment be	en set back a minimum 1 m (3 ft.) from the edge of the	excavation?
I	Have the slopes of cutback and height of vert based on soil classification?	ical wall been determined as per applicable regulations	and Enbridge standards
t	Is there a means of egress within 7.6 m (25 ft) of each worker in the excavation (e. oped walkway	s, stairs, or ladder)?
İ	Are there a minimum of 2 egress points in ea	ch excavation?	
1	Are there emergency exits on each side of the	e pipe if workers are working on both s	
I	Have exposed piping and other facilities been (20 ft) regardless of pipe length or diameter)?		ements (Maximum of 6m
ł	Has the excavation been classified as a confin		Standard and by local
4	area authority?		S PER
1	Has adequate precautions been taken to prot		on r
+	Are adjacent structures effectively supported Are guardrails, fences, or barricades in place		
	Are shoring / trench boxes being used design		islation?
ł	If applicable, is there a copy of the engineere	4 / A H	Siderion :
t		the work to perform their task(s)?	1 1
t	Will the atmosphere in the excavation by	teo employees entering or reentering where con	tinuous air monitoring
-	has been interrupted? Will there be continuous air antoring of t.	excavation?	
1	rder to continue with safe w (, all > 's)	as must be answered with yes or N/A. If N/A, explain th	e reasoning in the comment section below
		SOILS REFERENCE (Check if present on site)	
	Type C (1%:1) Fissures	Type B (1:1) Previously disturbed TypeA or B	Type A (1:1) Undisturbed
	Porous soil	Fissured Type A	Type of soil (circle one):
_	Vibration Water (seeping)	Subject to vibration Type A Type A rock not stable	Clay Sandy Clay
	Submerged soil	Accumulated Water	Clay Loam
	Previously disturbed soil Type of soil (circle on e):	Type of soil (circle one):	Caliche Stable Rock
	Gravel	Silty Loam	
	Sand	Sandy Loam Crushed Rock	
-	Compressive strength < 0.5 tsf	Compressive strength > 0.5 tsf, but ≤ 1.5tsf	Compressive strength ≥ 1.5 tsf
	Sp	cation must reference the soil classification types define ecify dimensions of the excavation on the drawing belovace provided for calculations or to add any addition all informations of the excavation on the drawing belowace provided for calculations or to add any addition all informations.	v.
	mments	rint Name Sign	Date and Time
01	P	rint Name Sign	
	PETENT PERSON:	тик маше —	
N		тик маше зуди	



11.6 APPENDIX F - BUCKETS WITH TEETH APPROVAL FORM



Version 2.0 May 7, 2018

Approval for Equipment with Teeth

This form is required to be completed by the Contractor and submitted to the Project Team when seeking permission for the use of teeth on excavation equipment (buckets with teeth/dozers with ripper teeth). The Project Team will request written approval from the Project Director (or designate) for Greenfield Sites and/or the regional management for Brownfield Sites.

This approval only applies to a specific project and does not create policy and will be applicable for the specific time frame identified.

time frame identified.

Effective Date:

Project/ AFE/CWP:

Location (Terminal/ ROW/Spread):

Contractor:

Date Requested:

All Ground Disturbance requirements must be met in the current Ground Disturbance Standard. When the use of buckets with teeth has been approved, the Inspector shall be on-site at all times, during activities where teeth are required.

In addition, the following requirements shall be met:

- Use of equipment shall be limited to the removal of rock, carefasphalt, or frozen soil, no closer than 2' from any below grade facility.
- A hazard assessment is completed by the Ground Dig Trber and a loved by the Project Team. The
 following documents should be included upon synthematically this following documents.
 - o Line Locate Diagrams
 - o Job Hazard Assessment
 - O Updated Drawings of any below g \ fac. ies impacted
 - o Map showing exact locatio G un Disturber will use buckets with teeth
- Before the task is carried out, a pre-jobate. shall be conducted with the crew to review Hazards and processes anticipated for the Country State Conducted with the crew to review Hazards and
- All below grade facilities have be purface located within 100'and positively identified within 16'.
- When passing or swin ing the buck to over facilities, the operator shall maintain safe clearances, keeping the bucket curled and ceth ointed up.
- Once the approved activit e complete, buckets without teeth shall be used for all other activities, or the bucket teeth shall be protected by a flat bar.

	Signatures	
Ground Disturbance Supervisor:		
Click here to enter text.		Click here to enter text.
Print Name	Signature	Date
Project Safety Coordinator/ Ground Disturb	ance Coordinator (if applicable):
Click here to enter text.		Click here to enter text.
Print Name	Signature	Date
Project Director or designate (Greenfield Si	tes):	
Click here to enter text.		Click here to enter text.
Print Name	Signature	Date
Regional Management (Brownfield Sites):		
Click here to enter text.		Click here to enter text.
Print Name	Signature	Date

This form shall be kept at the regional, project or department office until the approval expires, and then kept according to the document retention policy.



CHANGE LOG

Section	Version 1.2	Version 1.3			
2.0	Contractors and Subcontractors shall comply with Enbridge health and safety requirements set out in this standard.	Contractors and Subcontractors shall comply with Enbridge health and safety requirements set out in this standard, as articulated within applicable contractor safety specifications.			
5.0	Ensure the Internal/External Pipe Inspection Report is completed prior to backfilling				
	Version 1.3	Version 2.0			
6.4.4		Added Permanent Deviation Section			
9.0	This standard shall be reviewed by a designated owner annually and a technical review committee every two years. Technical reviews shall solicit input from nonmanagerial field employees to ensure the effectiveness of the standard.	A subject matter expert (SME) will perform a technical review of this standard every two years to determine the accuracy of the content/information. The SME shall solicit input from applicable stakeholders to ensure the effectiveness of the standard. Any suggested changes must be reviewed and approved by the designated document owner.			
	Version 3.0				
	Multiple changes including clarification of purpose; added definitions; clarification regarding Initial vs Verification Locates; added Cathodic Protection considerations for GD Planning; formatting changes for added clarity; additional requirements for pothole markers; addition of instructions for temporary deviation requests; and added protection of pipe section, reference to Line Locate Procedure, and more.				
	Version 3.1				
	Added definitions for Brownfield, Greenfield, Horizontal Auger Boring (HAB), Horizontal Directional Boring (HDB), and Horizontal Directional Drilling (HDD); revised Section 7.0 Training; included all applicable Regulations; made other minor changes to improve clarity of requirements.				
	Version 3.2				
6.3.4	Update to include Texas and Minnesota spec Update to include references to Book 10 OMM				

<End of Document>