Enbridge's economic impact on Florida



At Enbridge, our goal is to be the first-choice energy delivery company in North America and beyond – and for 75 years, we've delivered the energy that fuels quality of life.

We move about 30% of the crude oil produced in North America, we transport nearly 20% of the natural gas consumed in the U.S., and we operate North America's largest natural gas utility by consumer count. We were an early investor in renewable energy, and we have a growing offshore wind portfolio.

These activities deliver a variety of economic benefits to multiple

American states—and these aspects of our operations also fuel people's quality of life, whether they're:

- well-paying jobs in towns and cities;
- tax revenue that can help build schools, hospitals and roads;
- procurement spending that stimulates local economies; or
- grants and volunteer labor for community-strengthening projects.

As the world's population grows, we'll need all forms of energy to meet rising global demand. As a diversified energy company, we are uniquely positioned to help accelerate the global energy evolution, and we're doing it in ways that are ethical,

sustainable and socially responsible.

We also recognize the importance of a secure, reliable and affordable supply of energy, which we deliver every day through our core businesses.

The energy evolution requires a practical approach. That's why we're committed to lowering emissions while meeting growing energy demand; supporting our customers today while anticipating their needs tomorrow; and developing new energy sources while keeping energy costs in check.

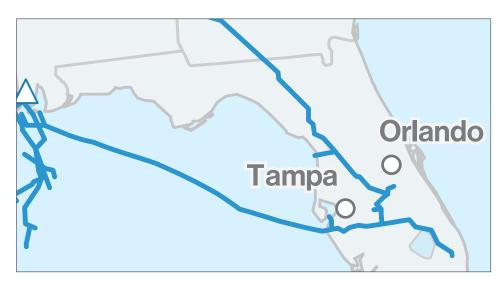
We're proud to deliver economic benefits in the states where we do business.



Energy assets, operations and projects

Enbridge's operations, projects, and/or asset ownership interests in Florida include:

- The Gulfstream Natural Gas pipeline, extending from Alabama across the Gulf of Mexico and into Florida; the line travels 745 miles with a peak day capacity of 1.31 Bcf/d, enough to produce electricity for 4.5 million homes.
- The Sabal Trail Transmission pipeline, which transports natural gas from Alabama to markets in the Southeast, providing firm natural gas transportation to Florida Power & Light Company and Duke Energy Florida for their power generation needs, as well as other customers; the 517-mile line has a peak day capacity of more than 1 Bcf/d.



For more detailed information on Enbridge's infrastructure, projects and/or community investment activity in Florida, please visit our online interactive map at **Enbridge.com/map**

LEGEND

bpd – barrels per day
Bcf/d – billion cubic feet per day
Bcf – billion cubic feet
NGL – natural gas liquids
MW – megawatt

2024 economic benefits at a glance

Our workforce

Enbridge's people live and work in communities like yours as colleagues, neighbors and friends. Much of the salary earned by Enbridge employees is injected directly into the local and state economies.

We have a workforce of more than 16,000 people, primarily in the United States and Canada, with major American offices in Houston, Duluth, MN, and Superior, WI.

	Florida	USA
Permanent and temporary employees,	28	7,509
and provisioned contractors, at year's end		
Total wages paid to permanent and	\$2.8M	\$712M
temporary employees		

Tax revenue

Enbridge's presence in the community fuels quality of life through ongoing tax revenue. We pay property taxes on our pipelines and related facilities—such as terminals, storage facilities, pump stations, compressor stations, and energy generation facilities—as well as sales-and-use tax, corporate income tax and other taxes, including payroll tax, fuel tax, and excise tax.

This revenue can be used for schools, infrastructure (roads and bridges), health and wellness, recreation, transportation and other services that help strengthen the fabric of the community.

	Florida	USA
Property tax	\$18.4M	\$663.5M
Other taxes	\$322K	\$149.9M
Corporate income tax	\$838K	\$432.4M
Total		\$1.24B

Economic spinoffs*

Enbridge's ongoing operations, and planned projects, continue to stimulate local and regional economies. Through procurement spending, we're helping to create indirect employment, support local businesses, and establish economic spinoffs.

Our capital expenditures include such items as pipe steel, equipment purchases and replacement, system integrity-related investments, and capital leases. Meanwhile, our operating and administrative expenditures include such items as maintenance costs, equipment leases, power consumption, and field personnel salaries and wages.

	Florida	USA
Capital expenditures		\$3.47B
Operating and admin expenditures	\$12M	\$4.39B

^{*} All amounts are based on annual forecasting estimates which, while reasonably accurate, may not align precisely with procurement spending totals reported elsewhere by Enbridge and may not reflect actual amounts spent.

Community investment

Enbridge is committed to supporting and strengthening the communities near our pipelines and facilities, and being a good neighbor is very important to us. Every year across North America, we support thousands of not-for-profit agencies whose initiatives align with one or more of our three focus areas—health and safety, environment, and community.

- Our Enbridge Fueling Futures program, launched in 2021, has unified our approach to corporate citizenship and the ways we energize communities through corporate donations and strategic partnerships, sponsorships, and a robust employee volunteering and giving program.
- Enbridge's various employee-driven United Way campaigns from across the U.S. and Canada help sustain community outreach, poverty reduction, and educational initiatives being coordinated by United Way chapters near Enbridge's projects and operations. Our United Way campaign totals include employee donations, special events, and corporate matching.
- In 2024, through our Safe Community First Responder
 Program, we donated \$1.1 million to 175 American emergency responder organizations located near Enbridge's projects and operations; these donations are earmarked for safety equipment, professional training or safety education programming that keeps communities safe.

	i ioriua	UJA
Community initiatives	\$57,900	\$10M
		North America
United Way		\$4.2M

Florida

HCA

A leader in energy delivery

Enbridge is North America's premier energy infrastructure company, transporting about **30%** of the crude oil produced in North America and moving about **20%** of all natural gas consumed in the United States.

Liquids pipelines

Enbridge operates the world's longest and most complex crude oil and liquids transportation system, with about **18,085 miles** of active pipe across North America. That includes about **9,619 miles** of active pipe in the U.S.



Barrels of crude and liquids delivered daily, on average



of U.S.-bound Canadian crude production



of total U.S. crude imports

Natural gas transmission and midstream

Unrivaled in the industry due to their scale, scope and connectivity, Enbridge's natural gas transmission and midstream pipeline assets cover about **70,552 miles** (including assets owned and operated by DCP Midstream, a joint venture between Enbridge and Phillips 66) across 31 American states, 4 Canadian provinces and offshore in the Gulf of Mexico.



cubic feet per day (Bcf/d) of natural gas transported

279.8B

cubic feet (Bcf) of net working storage through our natural gas transmission

706K

bpd of NGLs produced by DCP Midstream, a JV between Enbridge and Phillips 66

Natural gas utilities

Enbridge Gas is North America's largest natural gas utility franchise by throughput, serving **7 million customers** in Ohio, Ontario, Utah, North Carolina, Wyoming, Idaho and Quebec. Enbridge Gas has been delivering energy for more than 175 years.



cubic feet
per day (Bcf/d) of gas
distributed to residential,
commercial and
industrial customers

175,059 miles

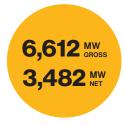
of gas transportation/ distribution mainlines and service lines

351.6B

cubic feet (Bcf) of net working storage through our natural gas distribution operations

Renewable energy

Since 2002, we've committed about **\$8 billion** in capital to renewable energy and power transmission projects currently in operation or under construction. Our green energy portfolio includes **23** wind farms, **13** solar energy operations and **1** geothermal project, and we're expanding our presence in European offshore wind.



of zero-emission energy generated

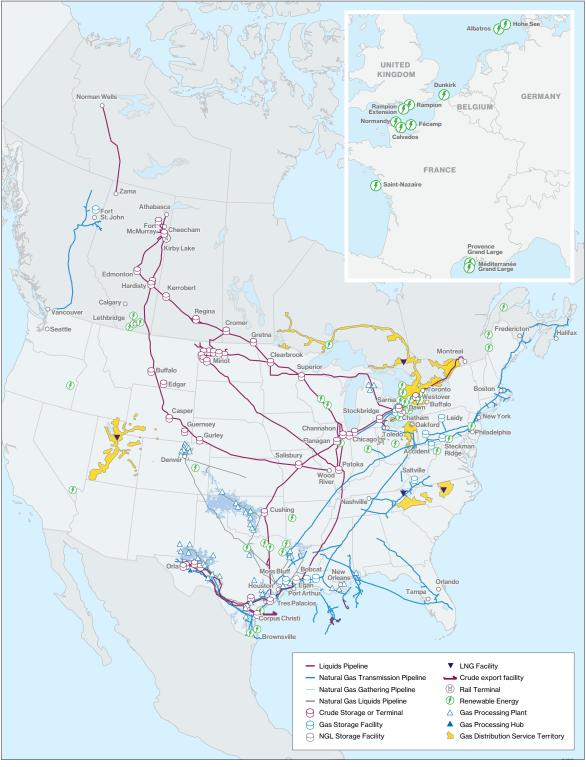
Generate enough green energy (based on net figures) to meet electricity needs of*



* Estimated numbers of households powered calculated using regional energy consumption data: <u>Energy Consumption – U.S. homes</u> and <u>Energy Consumption – Canadian homes</u>

The big picture: Connecting supply with demand

Enbridge is a global energy infrastructure leader. Our diversified assets are balanced between natural gas and oil, connecting key supply basins and demand markets across North America.



20250313

