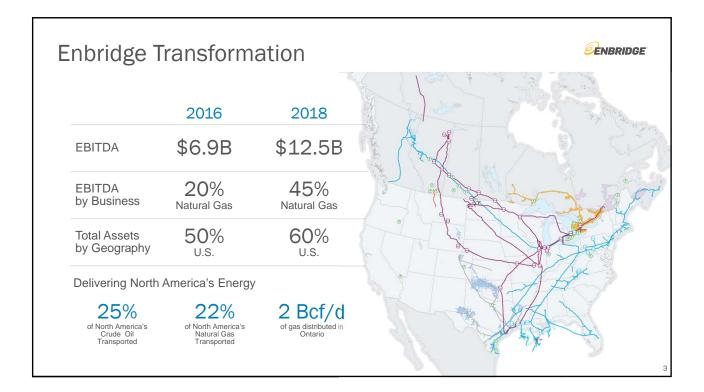
## Strategic Overview

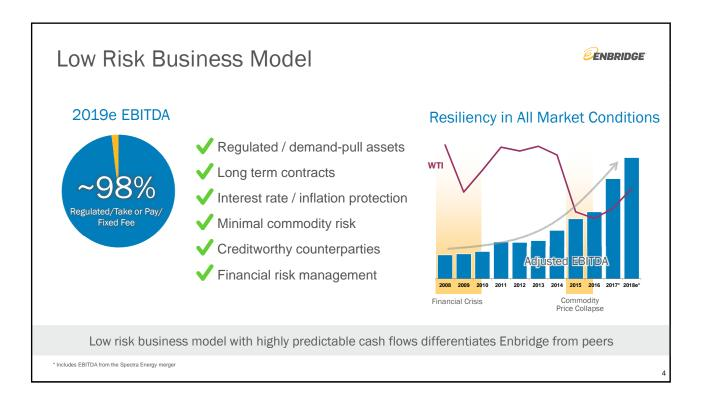


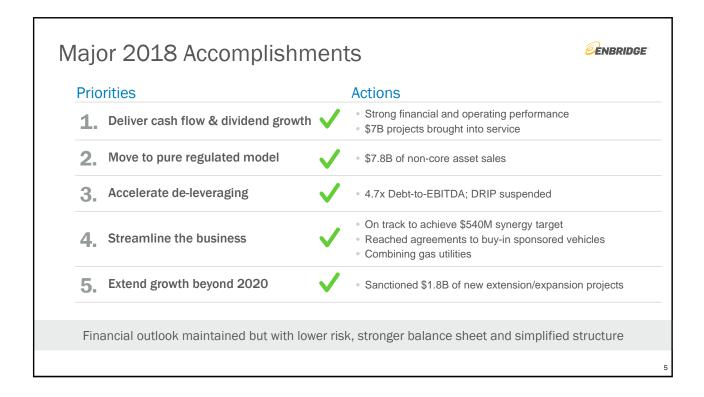
**ENBRIDGE** 

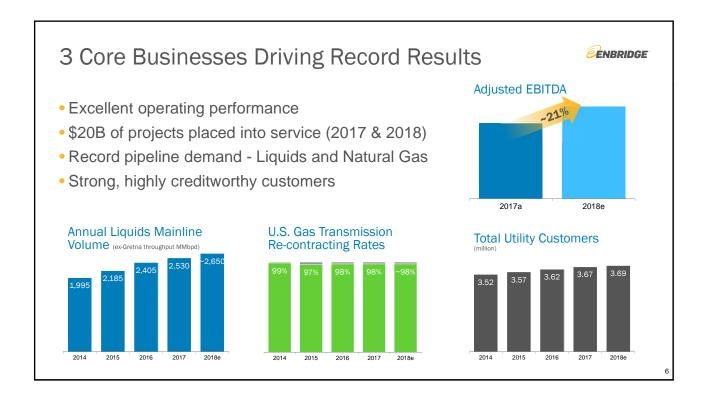
Highlights \$4.30 - \$4.60 per share 2019 DCF guidance 10% 2019 dividend increase DCF/share and DPS CAGR 10% through 2020 \$1.8B Newly secured projects Annual DCF/share 5-7% growth rate post-2020 Contract proposal Liquids Pipelines Mainline Throughput optimizations

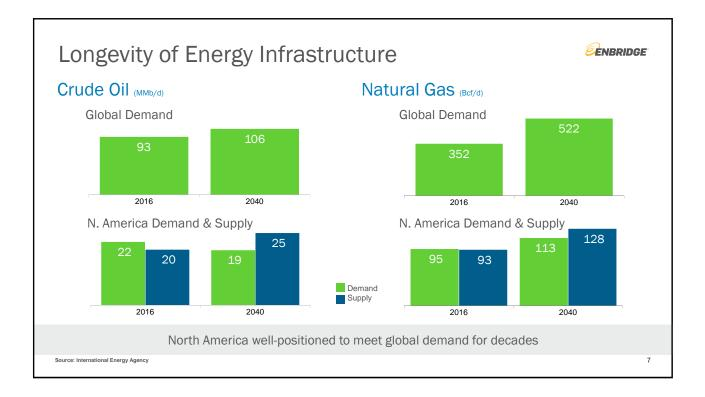
## Enbridge Investor Day

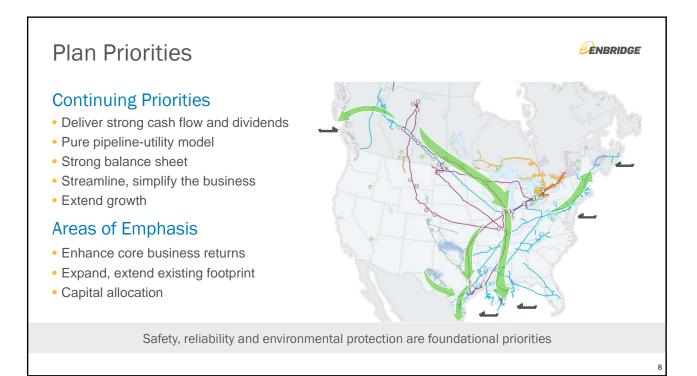


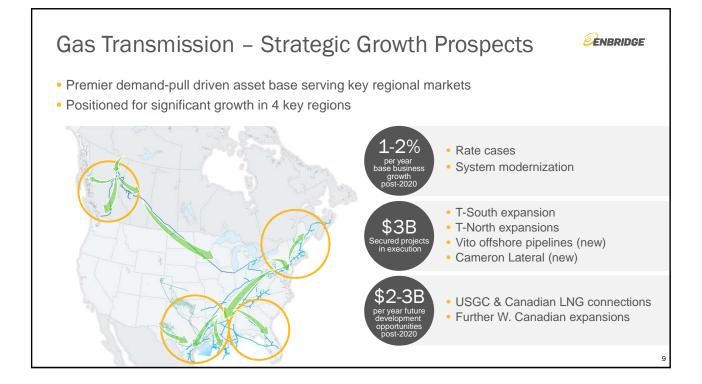




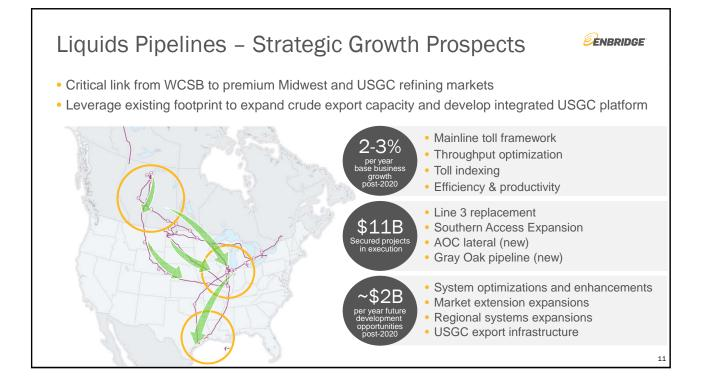


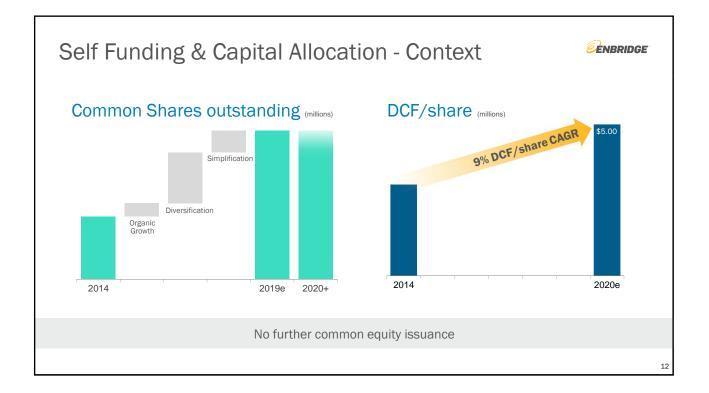


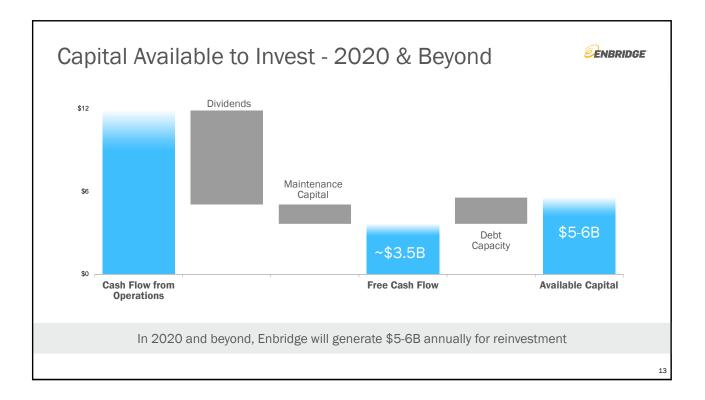


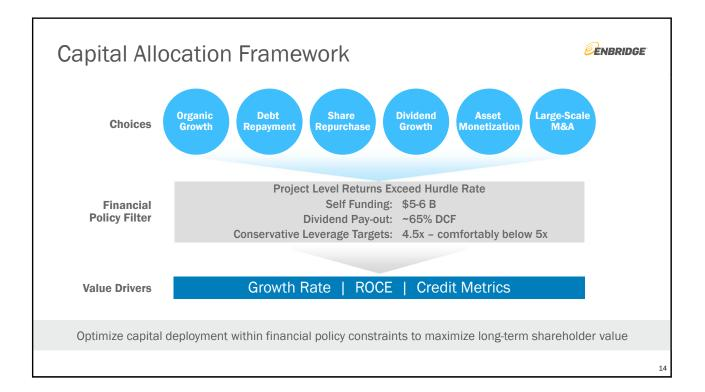












	Options	Current Rank	Rationale	Guideposts for Action
✓	Organic Growth	High	<ul><li>✓ Attractive opportunities</li><li>✓ Protects base, advances strategy</li></ul>	<ul> <li>Availability of core low risk projects</li> <li>Accretive to value and DCF/share</li> </ul>
	Debt Repayment	Medium	<ul><li>✓ Preserves optionality</li><li>X Dilutive to growth rate</li></ul>	<ul> <li>Emerging opportunities justify creating additional B/S flexibility</li> </ul>
	Share Repurchase	Medium	<ul><li>✓ Stock undervalued</li><li>X Does not advance strategy</li></ul>	<ul> <li>Shares below fundamental value</li> <li>Return in excess of organic growth</li> </ul>
	Asset Monetization	Low	<ul><li>X Achieved B/S metrics</li><li>X Most remaining assets are core</li></ul>	<ul> <li>Accretive to per-share metrics &amp; value</li> <li>Neutral to leverage and growth</li> </ul>

